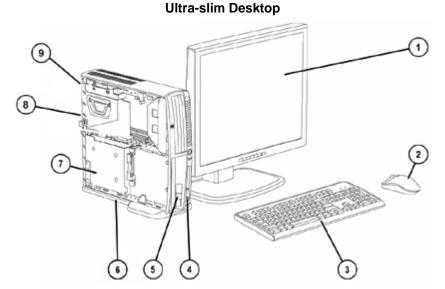
Overview

HP recommends Windows Vista™ Business

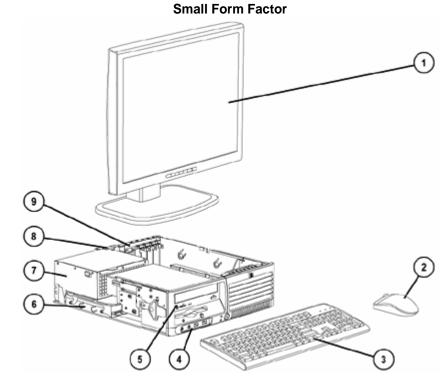


- 1. Monitor (sold separately)
- 2. 2-Button Scroll Mouse (PS/2 or USB)
- 3. HP Standard Keyboard (PS/2 or USB)
- 4. Front I/O: 2 USB 2.0, headphone and microphone
- 5. 1 MultiBay Drive Bay
- 6. 1 3.5" internal bay

- 7. 200-watt power supply with power harness cable incorporating 1 SATA device power connector
- 8. 1 full-height PCI slot (optional)
- Rear I/O: 6 USB 2.0, 1 optional serial port (available via adapter), 1 optional parallel port (available via adapter), 1 optional DVI graphics port (available via DVI ADD2 adapter), 2 PS/2, 1 RJ-45, 1 VGA, audio in/out



Overview



- 1. Monitor (sold separately)
- 2. 2-Button Scroll Mouse (PS/2 or USB)
- 3. HP Standard Keyboard (PS/2 or USB)
- 4. Front I/O: 2 USB 2.0, headphone and microphone
- 5. 1 3.5" external bay for optional diskette drive, HP 16-in-1 Media Card Reader, or other 3.5" device
- 1 5.25" external bay for optional optical drive, or other
 5.25" device (bay tilts up for device removal and insertion)

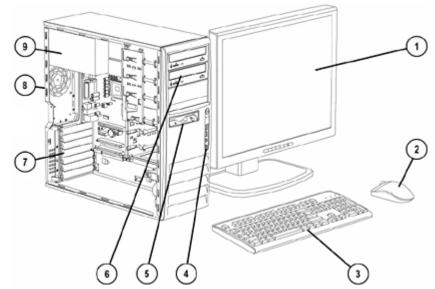
- 7. 1 3.5" internal bay
- 240-watt power supply with power harness cable incorporating 2 SATA, 1 PATA and 1 FDD device power connectors
- Rear I/O: 6 USB 2.0, 1 standard serial port, 1 optional serial port, 1 parallel port, 2 PS/2, 1 RJ-45, 1 VGA, audio in/out
- 10.2 low profile PCI slots, 1 low profile PCI Express x1 slot, 1 low profile PCI Express x16 slot standard*; 2 full-height PCI slots optional

***NOTE:** With riser card option, express x1 and x16 slots are inaccessible.



Overview

Convertible Minitower



- 1. Monitor (sold separately)
- 2. 2-Button Scroll Mouse (PS/2 or USB)
- 3. HP Standard Keyboard (PS/2 or USB)
- 4. Front I/O: 2 USB 2.0, headphone and microphone
- 1 3.5" external bay for optional diskette drive, HP 16-in-1 Media Card Reader, or other 3.5" device
- 6. 3 5.25" external bays and 2 3.5" internal bays
- 2 full-height PCI slots, 1 full-height PCI Express x1 slot, 1 full-height PCI Express x16 slot, 2 additional full-height PCI slots optional
- Rear I/O: 6 USB 2.0, 1 standard serial port, 1 optional serial port, 1 parallel port, 2 PS/2, 1 RJ-45, 1 VGA, audio in/out, mic in
- 365-watt power supply with power harness cable incorporating 4 SATA, 3 PATA and 1 FDD device power connectors

* **NOTE**: HP supplied configuration with 5.25" PATA optical device provides 1 additional spare PATA device data-connector on ribbon cable.

At A Glance

- Designed for long-term, networked deployment within medium and large organizations in commercial business, finance and public sector industries
- Choice of operating systems
 - Value-added software available pre-installed:
 - HP ProtectTools Embedded Security (purchased separately)
 - HP Client Manager (http://h18000.www1.hp.com/im/index.html)
 - Altiris Local Recovery
 - Norton AntiVirus with 60 day Live Update Subscription
- Fully compatible software OS image across all three models (Ultra-slim Desktop, Small Form Factor, and Convertible Minitower)
- HP BIOS for security, manageability and software image stability
- Standard 3-years parts, 3-years labour and 3-years on-site warranty services (terms and conditions vary by country; certain restrictions and exclusions apply)
- Tool-less serviceability, HP Insight Diagnostics software, and HP Restore Plus ! CD for fast repair
- Selected configurations with global availability easily set up and ordered through HP.com Business to Business portals (http://h10019.www1.hp.com/business-site/index.html)
- Tailored HP Factory Express deployment and lifecycle services available (http://h71028.www7.hp.com/enterprise/cache/97688-0-0-225-121.aspx)
- Intel technologies introduced in 2005: 945G Express chipset, Pentium 4, Pentium D and Celeron processors



Overview

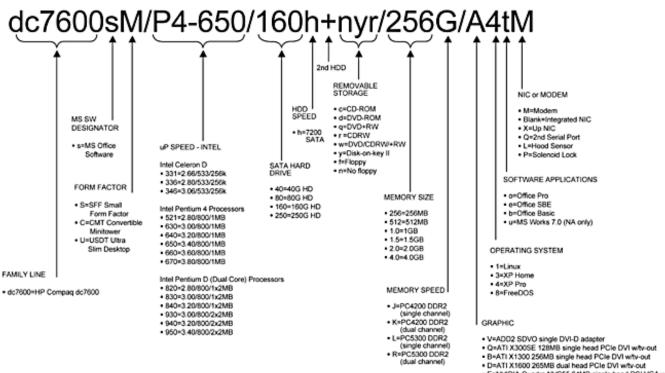
- Embedded TPM1.2 compliant security module (requires HP ProtectTools Embedded Security software)
- Support for SMART III 1.5Gb/s and 3.0Gb/s Serial ATA hard drives
- In compliance with the IEEE 1680 (EPEAT) standard at the SILVER level, see http://www.epeat.net/



Configurable Components - Select Models (localized by Regions)

Model Key and Example

NOTE: This diagram is an example that illustrates how to read the model number. It is not intended to give every available configuration choice specified in the body of this document and may include references to modules that are out of date and no longer available.



- E=NVIDIA Quadro NVS55 64MB single head PCI VGA w/h-out
 N=NVIDIA Quadro 280NVS 64MB PCI dual hd VGA.
- P=NVIDIA Quadro NVS 50 PCI sngl hd VGA w/TV-out
 S=NVIDIA Quadro 285NVS 128MB PCIE dual hd VGA

Smart Buy Promotion Models***

Small Form Factor

EN075UA#ABA/ABC	PROMOdc7600S/PD-630/80hnd/512K 4P US
EN076UA#ABA/ABC	PROMOdc7600S/PD-640/80hnw/512K 4P US
EN077UA#ABA/ABC	PROMOdc7600C/P4-640/80hnw/1.0K4P
EN256UT#ABA/ABC	PROMOdc7600S/PD-820/80hnd/512K4P US
EN258UT#ABA/ABC	PROMOdc7600S/P4-945/80hnr/512K4 US
EN265UT#ABA/ABC	PROMOdc7600S/P4-945/80hnw/1.0Kv4 US (ADD2)

Convertible Minitower

EN078UA#ABA/ABC	PROMOdc7600C/P4-630/80hnd/512K4P US
EN079UA#ABA/ABC	PROMOdc7600C/P4-640/80hnw/512K4P US
EN080UA#ABA/ABC	PROMOdc7600C/P4-640/80hnw/1.0K4P US
EN261UT#ABA/ABC	PROMOdc7600C/PD-820/80hnd/512K4P US



Configurable Components - Select Models (localized by Regions)

	eis (localized by Regions)
PZ592UA#ABA/ABC	Promo dc7600 CMT P4 820 (Dual Core) 1GB 80GB ATI-X300 Combo
EN221UT#ABA/ABC	PROMOdc7600C/P4-940/250hnd/1.0K/D4P US
EN259UT#ABA/ABC	PROMOdc7600C/P4-945/80hnr/512K4 US
EN263UT#ABA/ABC	PROMOdc7600C/P4-945/160hnq/1.0K US (x1300)
EN260UT#ABA/ABC	PROMOdc7600CPD-945/250hnq1.0KS4 US (NVS285)
Ultra-Slim Desktop	
EN257UT#ABA/ABC	PROMOdc7600U/P4-820/80hnc/512Kv4 US
EN220UT#ABA/ABC	PROMOdc7600U/P4-930/80hnw/1.0K/4P US
EN264UT#ABA/ABC	PROMOdc7600U/PD-945/80hnw/1.0K4 US
Standard Models	
Small Form Factor	
EN312UA#ABA/ABC	dc7600S/P4-541/80hnd/1.0k/4 US
AG156AW#ABA/ABC	dc7600S/P4-630/40hnc/512K/4 US
(WW) AF851AW#ABA/ABC	dc7600S/P4-630/80hnd/512K/4 US
(WW) AF852AW#ABA/ABC	dc7600S/P4-630/80hnw/512K/4 US
AF877AA#ABA/ABC	dc7600S/P4-640/80hnw/512K/4 US
EN313UA#ABA/ABC	dc7600S/P4-820/80hnd/1.0k/4 US
EN314UA#ABA/ABC	dc7600S/P4-820/80hnw/1.0k/4 US
EN315UA#ABA/ABC	dc7600S/P4-945/80hnw/1.0K/4 US
Convertible Minitower	
EN316UA#ABA/ABC	dc7600C/P4-541/80hnd/1.0k/4 US
AG155AW#ABA/ABC	dc7600C/P4-630/40hnc/512K/4 US
(WW) AF842AW#ABA/ABC	dc7600C/P4-630/80hnd/512K/4 US
(WW) AF845AW#ABA/ABC	dc7600C/P4-630/80hnw/512K/4 US
AF872AA#ABA/ABC	dc7600C/P4-640/80hnw/512K/4 US
EN317UA#ABA/ABC	dc7600C/P4-820/80hnd/1.0k/4 US
EN319UA#ABA/ABC	dc7600C/P4-945/80hnd/1.0k/4 US
EN320UA#ABA/ABC	dc7600C/P4-945/80hnw/1.0k/4 US
Ultra-slim Desktop	
EB307UA#ABA/ABC	dc7600U/P4-541/80hn/1.0k/4 US

EB307UA#ABA/ABC AG157AW#ABA/ABC AG158AW#ABA/ABC EB311UA#ABA/ABC dc7600U/P4-541/80hn/1.0k/4 US dc7600U/P4-630/40hn/256J/4 US dc7600U/P4-630/40hnc/512K/4 US dc7600U/P4-820/80hnd/1.0k/4 US

NOTE: WW - Signifies world-wide offering



Configurable Components - Select Models (localized by Regions)

***specially priced product, certain restrictions apply.



Configurable Components

Operating System - One of the following	Genuine Windows XP Professional SP2 Genuine Windows XP Home SP2 SuSE Linux Personal 9.3 OEM (delivered on CDs with system, not pre-installed)- WW except Asi FreeDOS NOTE: Microsoft Windows NT 4.0 and Microsoft Windows 2000 are not available on these systems. Some drivers for Windows 2000 are available for download from hp.com.					
Value-added Software (not included with FreeDOS)	HP ProtectTools Embedded Security software HP Client Management Solutions (visit http://www.hp.com/go/easydeploy) HP Restore CD	Microsoft Office 2003 Professional Microsoft Office 2003 Small Business Microsoft Works 7.0 Microsoft Internet Explorer				
	HP Insight Diagnostics Computer Setup Utility Altiris Local Recovery	Dantz Retrospect and Roxio DigitalMedia Plus (supplied with CD-RW drive, Combo drive or DVD+/-RW drive)				
	Norton AntiVirus 2005 with 60 day Live Update Subscription	drive)				
	Microsoft Office 2003 Basic Microsoft Office 2003 Personal	QuickBooks Simple Start				
Value-added Services and Features	HP Stable Platform Program	Factory Express Deployment and Lifecycle Services				
	Business-to-Business Portals	TPM 1.2 Security				
	HP Global Series Services	Tool-less Serviceability				
Service and Support	that any product purchased in one country and remain fully covered under the original warranty not offer one year onsite and labour. NOTE 1: Terms and conditions may vary by co NOTE 2: On-site service may be provided purs authorized HP third-party provider, and is not ar response times are based on commercially reas NOTE 3: Technical telephone support applies of	d on-site repair. Response time is next business- Note ³ 24 x 7. Global coverage ^{Note 2} ensures transferred to another non-restricted country will and service offering. Some countries/regions do untry. Certain restrictions and exclusions apply. uant to a service contract between HP and an vailable in certain countries. Global service				
	Ultra-slim Desktop Small F	orm Factor Convertible Minitower				



Configurable Components

Dimensions				
Chassis Dimensions	2.95 x 12.4 x 13.18 in	3.95 x 13.3 x 14.9 in	17.65 x 6.6 x 17.8 in	
(H x W x D)	(7.49 x 31.50 x 33.48 cm)	(10.03 x 33.78 x 37.85 cm)	(44.83 x 16.76 x 45.21 cm)	
System weight	13.2 lb (5.99 kg)	19.5 lb (8.85 kg)	32.5 lb (14.74 kg)	
System volume	7.9 liters	12.8 liters	33.8 liters	
Shipping weight	19 lb (8.62 kg)	30 lb (13.61 kg)	43 lb (19.50 kg)	
Maximum supported weight (desktop orientation)	77.1 lb (35 kg)	77.1 lb (35 kg)	77.1 lb (35 kg)	
Shipping box dimensions $(H \times W \times D)$	12.63 x 18.75 x 20 in (32.08 x 47.63 x 50.8 cm)	12.63 x 18.75 x 20 in (32.08 x 47.63 x 50.8 cm)	23.38 x 13.06 x 22.88 in (59.39 x 33.17 x 58.12 cm)	
Power Supply	190W power supply – Active PFC	240W power supply – Active PFC	365W power supply - Active PFC	
Ports				
USB 2.0	8 (2 front, 6 rear)	8 (2 front, 6 rear)	8 (2 front, 6 rear)	
Serial	1 optional via Serial & parallel I/O adapter	1 standard with 2nd optional	1 standard with 2nd optional	
Parallel	1 optional via Serial & parallel I/O adapter	1	1	
PS/2	1 keyboard, 1 mouse	1 keyboard, 1 mouse	1 keyboard, 1 mouse	
Video	analog for integrated graphics	analog for integrated graphics	analog for integrated graphics	
DVI output	available via ADD2 card or PCI card	available via ADD2 card, PCI-E x16 card, or PCI card	available via ADD2 card, PCI-E x16 card, and PCI card	
Support for Multi-Monitor	available via ADD2 card or PCI card	available via ADD2 card, PCI-E x16 card, or PCI card	available via ADD2 card, PCI-E x16 card, and PCI card	
Audio	Front - mic and headphone Rear - line in, line out	Front - mic and headphone Rear - line in, line out	Front - mic and headphone Rear - line in, line out, mic in	
NIC (RJ-45)	Integrated Broadcom NetXtreme Gigabit Ethernet for HP	Integrated Broadcom NetXtreme Gigabit Ethernet for HP		

	USDT	SFF	СМТ
Intel Celeron D Processors:			
Intel Celeron D 331 Processor (2.66-GHz, 256K L2 cache, 533-MHz FSB)	Х	Х	Х
Intel Celeron D 336 Processor (2.80-GHz, 256K L2 cache, 533-MHz FSB)	Х	Х	Х
Intel Celeron D 336 Processor (3.0-GHz, 256K L2 cache, 533-MHz FSB)	Х	Х	Х
Intel Celeron D 346 Processor (3.06-GHz, 256K L2 cache, 533-MHz FSB)	Х	Х	Х
Intel Pentium 4 Processors with HT Technology:			
Intel Pentium 4 521 Processor (2.8-GHz, 1-MB L2 cache, 800-MHz FSB)	Х	Х	Х
Intel Pentium 4 524 Processor (3.06-GHz, 1-MB L2 cache, 533-MHz FSB)	Х	Х	Х
Intel Pentium 4 541 Processor (3.2-GHz, 1-MB L2 cache, 800-MHz FSB)	Х	Х	Х
Intel Pentium 4 620 Processor (2.8-GHz, 2-MB L2 cache, 800-MHz FSB)	Х	Х	Х
Intel Pentium 4 630 Processor (3.0-GHz, 2-MB L2 cache, 800-MHz FSB)	Х	Х	Х
Intel Pentium 4 631 Processor (3.0-GHz, 2-MB L2 cache, 800-MHz FSB)	Х	Х	Х



Processor and Speed*

One of the following

Intel Pentium 4 640 Processor (3.2-GHz, 2-MB L2 cache, 800-MHz FSB)

Intel Pentium 4 641 Processor (3.2-GHz, 2-MB L2 cache, 800-MHz FSB)

Intel Pentium 4 650 Processor (3.4-GHz, 2-MB L2 cache, 800-MHz FSB)

Х

Х

Х

Х

Х

Х

X X

Х

Configurable Components

Intel Pentium 4 651 Processor (3.4-GHz, 2-MB L2 cache, 800-MHz FSB)	Х	Х	Х
Intel Pentium 4 660 Processor (3.6-GHz, 2-MB L2 cache, 800-MHz FSB)			Х
Intel Pentium 4 661 Processor (3.6-GHz, 2-MB L2 cache, 800-MHz FSB)	Х	Х	Х
Intel Pentium 4 670 Processor (3.8-GHz, 2-MB L2 cache, 800-MHz FSB)			Х
Intel Pentium D Dual Core Processors:			
Intel Pentium D 805 Dual Core Processor (2.66-GHz, 2x1MB L2 cache, 533-MHz FSB)	Х	Х	Х
Intel Pentium D 820 Dual Core Processor (2.8-GHz, 2x1MB L2 cache, 800-MHz FSB)	Х	Х	Х
Intel Pentium D 830 Dual Core Processor (3.0-GHz, 2x1MB L2 cache, 800-MHz FSB)			Х
Intel Pentium D 840 Dual Core Processor (3.2-GHz, 2x1MB L2 cache, 800-MHz FSB)			Х
Intel Pentium D 915 Dual Core Processor (2.8-GHz, 2x2MB L2 cache, 800-MHz FSB)	Х	Х	Х
Intel Pentium D 925 Dual Core Processor (3.0-GHz, 2x2MB L2 cache, 800-MHz FSB)	Х	Х	Х
Intel Pentium D 930 Dual Core Processor (3.0-GHz, 2x2MB L2 cache, 800-MHz FSB)	Х	Х	Х
Intel Pentium D 940 Dual Core Processor (3.2-GHz, 2x2MB L2 cache, 800-MHz FSB)	Х	Х	Х
Intel Pentium D 945 Dual Core Processor (3.4-GHz, 2x2MB L2 cache, 800-MHz FSB)	Х	Х	Х
Intel Pentium D 950 Dual Core Processor (3.4-GHz, 2x2MB L2 cache, 800 MHz FSB)	Х	х	Х

*NOTE: Intel processor numbers are not a measure of performance. Processor numbers differentiate features within each processor family, not across different processor families.

Memory

DDR2 SYNCH DRAM NON-ECC MEMORY

945G Express chipset

Memory upgrades are accomplished by adding single or multiple DIMMs of the same or varied sizes. This chart does not represent all possible memory configurations. The Intel 945G Express chipsets support non-ECC DDR2 PC2-4200 (533-MHz) and PC2-5300 (667-MHz) memory.

HP recommends dual-channel symmetric configurations for maximum performance. For best performance, add the same amount of total memory to each channel and do not mix speeds. For dual-channel symmetric performance, the total amount of memory in each channel must be equal. If speeds are mixed, speed will default to the slowest DIMM.

Ultra-Slim Desktop

Maximum Memory

Supports up to 3-GB of DDR2 SYNCH DRAM. Not all memory configurations possible are represented below.



Configurable Components

DIMM Size	Slot				
	Channel A	Channel A Channel B			
	1	2	3		
256-MB	256-MB				
512-MB	512-MB				
512-MB (dual-channel symmetric)	256-MB		256-MB		
1-GB	1-GB				
1-GB (dual channel symmetric)	512-MB		512-MB		
1-GB (dual channel symmetric)	512-MB	256-MB	256-MB		
2-GB (dual channel symmetric)	1-GB	512-MB	512-MB		
3-GB maximum	1-GB	1-GB	1-GB		

Small Form Factor and Convertible Minitower

Maximum MemorySupports up to 4-GB of DDR2 SYNCH DRAM. Not all memory configurations possible are
represented below.

NOTE: Above 3-GB, all memory may not be available due to system resource requirements.

DIMM Size	Slot					
	Cha	nnel A	Cha	nnel B		
	1	2	3	4		
256-MB	256-MB					
512-MB	512-MB					
512-MB (dual-channel symmetric)	256-MB		256-MB			
1-GB	1-GB					
1-GB (dual-channel symmetric)	512-MB		512-MB			
1-GB (dual-channel symmetric)	256-MB	256-MB	512-MB			
2-GB (dual-channel symmetric)	1-GB		512-MB	512-MB		
2-GB (dual-channel symmetric)	512-MB	512-MB	512-MB	512-MB		
4-GB maximum (dual-channel symmetric)	1-GB	1-GB	1-GB	1-GB		



Configurable Components

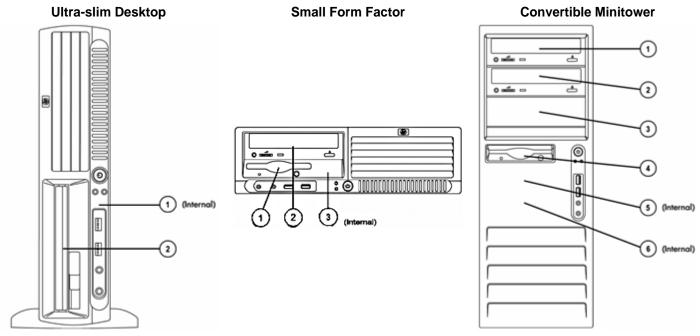
Memory Configurations	6	USDT	SFF	СМТ
 One of the following 	256-MB DDR2 Synch Dram PC2-4200 (533-MHz) Non ECC (1 x 256)	Х	Х	Х
	512-MB DDR2 Synch Dram PC2-4200 (533-MHz) Non ECC (1 x 512)	Х	Х	Х
	512-MB DDR2 Synch Dram PC2-4200 (533-MHz) Non ECC (2 x 256)	Х	Х	Х
	1-GB DDR2 Synch Dram PC2-4200 (533-MHz) Non ECC (1 x 1GB)	Х	Х	Х
	1-GB DDR2 Synch Dram PC2-4200 (533-MHz) Non ECC (2 x 512)	Х	Х	Х
	2-GB DDR2 Synch Dram PC2-4200 (533-MHz) Non ECC (4 x 512)		Х	Х
	3-GB DDR2 Synch Dram PC2-4200 (533-MHz) Non ECC (3 x 1GB)	Х		
	4-GB DDR2 Synch Dram PC2-4200 (533-MHz) Non ECC (4 x 1GB)		Х	Х
	256-MB DDR2 Synch Dram PC2-5300 (667-MHz) Non ECC (1 x 256)	Х	Х	Х
	512-MB DDR2 Synch Dram PC2-5300 (667-MHz) Non ECC (1 x 512)	Х	Х	Х
	512-MB DDR2 Synch Dram PC2-5300 (667-MHz) Non ECC (2 x 256)	Х	Х	Х
	1-GB DDR2 Synch Dram PC2-5300 (667-MHz) Non ECC (2 x 512)	Х	Х	Х
	2-GB DDR2 Synch Dram PC2-5300 (667-MHz) Non ECC (4 x 512)		Х	Х

Expandability	USDT	SFF	СМТ			
PCI slots	Optional with riser card:	2 low-profile (2.5"), length (6.6")	2 full-height (4.2"), length (13.4")			
	1 full-height (4.2"), length (6.6")	standard;	standard;			
		2 full-height (4.2"), length	(2 additional full-height slots			
		(6.875") via optional riser card.	available via optional extender			
		NOTE: With riser card option,	card)			
		express x1 and x16 slots are				
		not accessible.				
Max power per slot	25W	25W	75W			
PCI Express x16 slot		1 low-profile (2.5"), length (6.6")	1 full-height (4.2"), length (10.5")			
Max power per slot	N/A	25W	75W			
PCI Express x1 slot		1 low profile (2.5"), length (6.6")	1 full-height (4.2"), length (13.4")			
Max power per slot	N/A	10W	10W			
External Bays	0 (use MultiBay)	2	4			
3.5"	N/A	1	1			
5.25"	N/A	1 (length 8.189")	3 (2 - length 8.189", 1 - length 5.71")			
MultiBay	1 standard	none	none			
IDE	1 IDE for Multibay I (12 mm)	1 IDE connector for opticals	1 IDE connectors for opticals			
Internal 3.5" HDD Bays	1	1	2			
Hard Drive Controller (PCI) Supported	Serial ATA (sup	Serial ATA (support for SATA 1.5-Gb/s and 3.0-Gb/s hard drives)				
Hard Drive Interfaces Supported	1 Serial ATA interface	2 Serial ATA interfaces	2 Serial ATA interfaces			



Configurable Components

Storage Diagrams



Storage – Drive Support

	US	DT		SFF			СМТ		
	MultiBay Drive Bay	3.5" Serial ATA Hard Drive	Diskette Drive or Media Card Reader (optional)	Storage Drive Bay	3.5" Serial ATA Hard Drives	Diskette Drive or Media Card Reader	Storage Drive Bay	ATA	Serial A Hard rives
Quantity Supported	1	1	1	1	2	1	2		2
Position Supported	2	1	1	2	1,3	4	1, Q, 3	4	, (5), (6)
Controller	IDE	SATA	Diskette	IDE	SATA	Diskette	IDE	S	ATA
							USDT	SFF	СМТ
Hard Drive	40-GB SA	TA 1.5-Gb/s	Hard Drive (7	200 rpm)			Х	Х	Х
One or two of the	80-GB SA	TA 3.0-Gb/s	Hard Drive (7	200 rpm)			Х	Х	Х
following	160-GB SA	ATA 3.0-Gb/s	s Hard Drive (7200 rpm)			Х	Х	Х
	250-GB SA	ATA 3.0-Gb/s	s Hard Drive (7200 rpm)			Х	Х	Х
	2nd hard drive, 80-GB SATA 3.0-Gb/s Hard Drive (7200 rpm)							Х	Х
	2nd hard d	lrive, 160-GE	3 SATA 3.0-G	b/s Hard Dri	ive (7200 rpr	n)		Х	Х
	2nd hard d	lrive, 250-GE	3 SATA 3.0-G	b/s Hard Dri	ive (7200 rpr	n)		Х	Х



Configurable Components

•				
Removable Storage –	Diskette Drives			
One or more of the	1.44-MB Diskette Drive		Х	Х
following depending on form factor (see Storage	Media Reader			
section below)	HP 16-in-1 Media Reader (PCI card supplies internal USB connection)		Х	Х
,	Optical Drives			
	48X CD-ROM Drive		Х	Х
	48X/32X/48X CD-RW Drive		Х	Х
	48X/32X Combo CD-RW/DVD-ROM Drive		Х	Х
	16X/48X DVD-ROM Drive		Х	Х
	16X DVD+/-RW LightScribe Drive (Double Layer/Dual Format)		Х	Х
	MultiBay			
	MultiBay 24X CD-ROM Drive	Х		
	MultiBay 24X/24X/24X/8X DVD-CDRW Combo Drive	Х		
	MultiBay 8X/24X DVD-ROM Drive	Х		
Security	1.2 TPM Embedded Security Chip integrated with Broadcom NIC	х	Х	Х
	HP ProtectTools Embedded Security Software	Х	Х	Х
	Serial, Parallel, USB Enable/Disable (via BIOS)	Х	Х	Х
	Removable Media Write/Boot Control	Х	Х	Х
	Power-On Password (via BIOS)	Х	Х	Х
	Setup Password (via BIOS)	Х	Х	Х
	Solenoid Lock (electronic hood lock)		Х	Х
	Hood Removal Sensor	Х	Х	Х
	HP Desktop Security lock kit (lock and cable)	Х	Х	Х
	Security cable with Kensington lock	Х	Х	Х
NIC	Broadcom NetXtreme Gigabit Ethernet integrated on system board	х	Х	Х
	Intel PRO/1000 GT Gigabit PCI Adapter (full height bracket)			Х
	Intel PRO/1000 GT Gigabit PCI Adapter (low profile bracket)	х	Х	
	Intel Pro 1000GTGb NIC PCI	Х	Х	Х
Wireless	Wireless A+G PCI Card (full height bracket)	X*		х
	Wireless A+G PCI Card (low profile bracket)		Х	
	NOTE: *Requires optional PCI riser card.			
Modem	2006 Agere PCI 56K International SoftModem (full height)	X*	X*	х
	2006 Agere PCI 56K International SoftModem (low profile) NOTE: *Requires optional PCI riser card.		Х	



Configurable Corr	nponents			
Graphics	Integrated Intel Graphics Media Accelerator 950	Х	х	Х
•	DVI ADD2 SDVO single head Graphics Adapter for USDT	Х		
	DVI ADD2 SDVO single head Graphics Adapter (PCI-E x16)		Х	Х
	ATI RADEON X300 SE PCI Express 128-MB DDR single head DVI with TV out		Х	Х
	ATI RADEON X1300 256MB PCIe DVI w/TV		Х	Х
	ATI RADEON X1600XT 256MB, full-height PCIe, dual DVI w/TV-out			Х
	NVIDIA Quadro NVS 280 64-MB PCI dual head VGA	Х*	Х	Х
	NVIDIA Quadro NVS 285 128-MB PCIe x16 dual head VGA		Х	Х
	NVIDIA Quadro 55 NVS 64MB PCI low profile DVI w/TV-Out	Х*		
	NOTES:			
	*Requires optional PCI riser card. ** NVS 280 PCI can be selected as a second graphics card when the NVIDIA Quadro NVS 285 is also installed, to provide support for four monitors			
Audio	Integrated High Definition audio with Realtek 2 channel ALC260 codec (all ports are stereo)	х	х	х
	Microphone and Headphone front ports	Х	Х	Х
	Microphone rear port*	Х	Х	Х
	Line-out and Line-In rear ports*	Х	Х	Х
	Aux Input connection on system board	Х	Х	Х
	Analog CD IN Support	X**		
	Internal Speaker	Х	Х	Х
	NOTE: *Rear audio ports are re-taskable as Line-in, Line-out, or Microphone- driver, available only through download from HP support website. External sp powered externally. ** Available on USDT through MultiBay			
Keyboard –	HP PS/2 Standard Keyboard	х	х	х
One of the following	HP USB Standard Keyboard	Х	Х	Х
	HP USB Smartcard Keyboard	Х	Х	Х
Mouse –	PS/2 2-Button Scroll Mouse	х	х	х
One of the following	PS/2 2-Button Optical Scroll Mouse	Х	Х	Х
	USB 2-Button Optical Scroll Mouse	Х	Х	Х
	USB 2-Button Scroll Mouse	Х	Х	Х



Configurable Components

Miscellaneous	HP FireWire / IEEE 1394 PCI Card (full height)	Х*	Х	х
	HP FireWire / IEEE 1394 PCI Card (low profile)		Х	
	PCI riser card – adds 1 full-height PCI slot	Х		
	PCI riser card – adds 2 full-height PCI slots NOTE: Low profile slots are unusable with riser card installed.		Х	
	PCI extender card for CMT (adds 2 PCI)			Х
	PCI Serial & parallel I/O adapter	Х*		
	2nd serial port adapter (full height)			Х
	2nd serial port adapter (low profile)		Х	
	Tower stand	Х	Х	
	Configure dc7600 CMT in desktop orientation			Х
	HP 16-In-1 3.5 Media Card Reader with PCI		Х	Х
	NOTE: *Requires optional PCI riser card.			



After-Market Options (availability may vary by region)

		USDT	SFF	СМТ	Part Number
Communications	Wireless LAN				
	HP Wireless A+G PCI Card	Х	Х	Х	EA118AA
	HP bt450 USB Bluetooth Wireless Printer and PC Adapter (IPG)	Х	Х	Х	Q6398A#ABA
	NICs				
	Intel Pro 1000 PT Gb Ethernet PCIe NIC	Х	Х	Х	EH352AA
	Modem				
	2006 Agere PCI 56K International Modem	Х	Х	Х	EK694AA
	Connectivity				
	Bundle Connectivity Starter Kit - Surge Protector/LAN cable/Printer cable	Х	Х	Х	RT174AA
Office 2007 Media-less	MS Office Basic Edition 2007 - Media-less License Kit	Х	х	Х	RZ361A#ABA
License Kits (MLKs)	MS Office Small Business Edition 2007 - Media-less License Kit	Х	Х	Х	RZ365A#ABA
	MS Office Professional Edition 2007 - Media-less License Kit	Х	Х	Х	RZ363A#ABA
Graphics	Single head solutions				
	DVI ADD2 Graphics Card (PCI-E x16)		Х	Х	DY674A
	ATI RADEON X1300 256MB DDR PCIE DVI w/TV		Х	Х	AG392AA
	ATI Radeon X1300 256MB DH PCIe Graphics Card		Х	Х	AH050AA
	NVIDIA Quadro 55 NVS 64MB PCI DVI w/TV Out	Х*	Х	Х	EK561AA
	Multi head solutions				
	NVIDIA Quadro NVS 280 64-MB PCI dual head (DMS59 connector with dual VGA Y-cable)		Х	Х	DY599A
	Dual DVI Y-cable for DY599A or AH050AA		Х	Х	DL139A
	NOTE: *Requires optional PCI riser card.				
Hard Drives	Serial ATA Hard Drives				
	80-GB SATA 3.0-Gb/s Hard Drive	Х	Х	Х	PY276AA
	160-GB SATA 3.0-Gb/s Hard Drive	Х	Х	Х	PY277AA
	250-GB SATA 3.0-Gb/s Hard Drive	Х	Х	Х	PY278AA



After-Market Option	ns (availability may vary by region)				
Input/Output Devices	Keyboards				
	HP PS/2 Standard Keyboard	Х	Х	Х	DT527A#ABA
	HP USB Standard Keyboard	Х	Х	Х	DT528A#ABA
	HP USB BG1650 Standard Keyboard	Х	Х	Х	DT529A#ABA
	HP USB Smartcard Keyboard	Х	Х	Х	ED707AA#ABA
	Pointing Devices				
	HP PS/2 2-Button Scroll Mouse (Carbonite)	Х	Х	Х	DD440B
	HP PS/2 2-Button Optical Scroll Mouse	Х	Х	Х	EY703AA
	HP USB 2-Button Optical Scroll Mouse (Carbonite/Silver)	Х	Х	Х	DC172B
Memory (DIMMs)	PC2-5300 (DDR2, 667 MHz) DIMMs Non-ECC				
	1 GB PC2-5300 (DDR2-667) DIMM	Х	Х	Х	PX976AA
	512 MB PC2-5300 (DDR2-667) DIMM	Х	Х	Х	PX975AA
	256 MB PC2-5300 (DDR2-667) DIMM	Х	Х	Х	PX974AA
Monitors	CRTs				
	HP s7540 17" (16.0" vis) CRT Monitor				PF997AA#ABA
	TFTs				
	HP L1506 15" TFT Flat Panel Monitor – Analog only				PX848AA#ABA
	HP L1706 17" TFT Flat Panel Monitor – Analog only				PX849AA#ABA
	HP L1740 17" TFT Flat Panel Display – Analog/Digital				PL766AA#ABA
	HP L1745 17" TFT Flat Panel Display – Analog/Digital				GE178AA#ABA
	HP L1906 19" TFT Flat Panel Display – Analog only				PX850AA#ABA
	HP L1940T 19" TFT Flat Panel Display – Analog/Digital				EM869AA#ABA
	HP LP1965 19" TFT Flat Panel Display – Analog/Digital				RA373AA#ABA
	HP LP2065 20" TFT Flat Panel Display – Analog/Digital				EF227A4#ABA
	Widescreen TFTs				
	HP L2045w 20" Widescreen Flat Panel Display – Analog/Dig	pital			RD125AA#ABA
	HP LP2465 24" TFT Widescreen Flat Panel Display – Analo	-	al		EF224A4#ABA
	HP LP3065 30" TFT Widescreen Flat Panel Display – Analo				EZ320A4#ABA
	GSA Monitors	0 0			3PO Offering
	Touchscreen TFT				5 5 5
	HP L5006tm 15" Touch Screen Flat Panel Display				RB146AA#ABA
	Options				
	HP Flat Panel Speaker Bar				EE418AA
Multimedia	HP USB Powered Speakers	х	х	х	RD628AA
	Flat Panel Speaker Bar	X	X	X	EE418AA



Optical Drives	DVD-ROM Drive				
	16X/48X DVD-ROM Drive		Х	Х	PR596A
	Combo Drive				
	48X/32X Combo CD-RW/DVD-ROM Drive		Х	Х	DL976E
	DVD+/-RW Drive				
	16X DVD+/-RW LightScribe Drive (Double Layer/Dual Format)		Х	Х	PR595A
Removable Storage	Diskette and Digital Drives				
	1.44-MB USB Diskette Drive – External (Carbonite)	Х	Х	Х	DC141E
	1.44 MB Internal Floppy Drive for CMT/MT			Х	AG295AA
	1.44 MB Internal Floppy Drive for SFF/ST		Х		AG296AA
	Multimedia				
	HP 16-in-1 Media Card Reader with PCI Card		Х	Х	EM718AA
MultiBay Drive Storage	Multibay 1.44-MB Diskette Drive	х			DE612E
	MultiBay 24X/24X/24X/8X Combo DVD-ROM/CD-RW Drive	Х			DL974E
	MultiBay 8X DVD-ROM Drive	Х			DC515E
	HP MultiBay 8X DVD+/-RW (DL/DF) Drive	Х			AG284AA
Security	Kensington lock	х	х	х	PC766A
	HP Business PC Security Lock	Х	Х	Х	EV265AA
	Wall mount/security sleeve (USDT)	Х			PA719A
	Wall mount/security sleeve (SFF)		Х		PA717A
	HP USB Smartcard Keyboard	Х	Х	Х	ED707AA#ABA
	USB Biometric Finger Reader	Х	Х	Х	EM717AA
	Solonoid Lock		Х		PT839AA
	Solonoid Lock			Х	DE618A
	Protect Tools	Х	Х	Х	RG984AA





Allei-Markel Opi	tions (availability may vary by region)				
Software	HP Credential Manager for ProtectTools (includes Embedded Security for ProtectTools TPM enabling software)	Х	Х	Х	EM530AA (use EM531AA for 25-user license, EM532AA for 50-user license)
	HP Client Foundation Suite Includes: HP Client Manager HP Systems Insight Manager Connector Altiris Local Recovery Pro Altiris Migration Suite	х	Х	Х	EF117AA (use EF118AA for 1000+ licenses)
	HP Client Premium Suite Includes: HP Client Manager HP Systems Insight Manager Connector Altiris Local Recovery Pro Altiris Migration Suite Altiris Connector Solution Altiris Client Management Suite Level 1 HP OpenView Connector	Х	x	Х	EF119AA (use EF120AA for 1000+ licenses)
Brackets/Stands	HP Compaq 7000 Series Ultra-slim Desktop Integrated Work Centre Stand (no display)	Х			DL641B
	Tower Stand-Carbonite		Х		PS797A
	5.25" Blank Bezel Kit (Carbonite 50/Bulk Pack)		Х	Х	DC177B
Miscellaneous	Serial and parallel I/O adapter (USDT)	Х			PD825A
Accessories	2 nd serial port adapter		Х	Х	PA716A
	USB to serial adapter cable	Х	Х	Х	EM449AA
	PCI riser card (USDT)	Х			ED247AA
	PCI riser card (SFF)		Х		PD824A
	PCI extender card (CMT)			Х	DC179B
	HP FireWire / IEEE 1394 PCI Card	Х	Х	Х	PA997A
	Cat5e Patch Cable	Х	Х	Х	AH122AA
	Firewire (1394) Cable	Х	Х	Х	AH123AA
	7-outlet Surge Protector	Х	Х	Х	AG290AA#ABA
	DVI to DVI Cable		Х	Х	





After-Market Option	ns (availability may vary by region)				
HP Care Pack Services	Next Business Day Onsite, HW Support, CPU Only, 4 yrs	Х	Х	Х	U7897E
	Next Business Day Onsite, HW Support, CPU Only, 5 yrs	Х	Х	Х	U7899E
	Next Day Onsite Response, 4 yrs	Х	Х	Х	U7896E
	Next Day Onsite Response, 5 yrs	Х	Х	Х	U7898E
	4-Hour, 9x5 Onsite, HW Support, CPU only, 3 yrs	Х	Х	Х	U4863E
	4-Hour, 9x5 Onsite, HW Support, CPU only, 4 yrs	Х	Х	Х	U7902E
	4-Hour, 9x5 Onsite, HW Support, CPU only, 5 yrs	Х	Х	Х	U7904E
	Basic 8-5, 4-Hour Onsite Response, 3 yrs	Х	Х	Х	U4864E
	Basic 8-5, 4-Hour Onsite Response, 4 yrs	Х	Х	Х	U7901E
	Basic 8-5, 4-Hour Onsite Response, 5 yrs	Х	Х	Х	U7903E
	4-Hour Onsite Response, 24x7, CPU Only, 3 yrs	Х	Х	Х	H4493E
	4-Hour Onsite Response, 24x7, CPU Only, 4 yrs	Х	Х	Х	U7906E
	4-Hour Onsite Response, 24x7, CPU Only, 5 yrs	Х	Х	Х	U7908E
	4-Hour Onsite, Extended Hours Response, 3 yrs	Х	Х	Х	U5868E
	4-Hour Onsite, Extended Hours Response, 4 yrs	Х	Х	Х	U7900E
	4-Hour Onsite Response, 24x7, 3 yrs	Х	Х	Х	H4483E
	4-Hour Onsite Response, 24x7, 4 yrs	Х	Х	Х	U7905E
	4-Hour Onsite Response, 24x7, 5 yrs	Х	Х	Х	U7907E
	Post Warranty Service, Next Day Onsite, CPU Only	Х	Х	Х	U5864PE
	Post Warranty Service, Next Day Onsite	Х	Х	Х	U5865PE
	Installation for 2+ HP Desktop or Laptop; Basic, 1 yr	Х	Х	Х	U5870E
	Installation for 1 HP Desktop or Laptop; Basic, 1 yr	Х	Х	Х	U5869E



Technical Specifications

Unit Environment and Operating Conditions	Ultra-Slim Desktop	Small Form Factor	Convertible Minitower
General Unit Operating Guideli	nes	•	•
 unit is operated within the Leave a 10.2 cm (4 in) cl Never restrict airflow into Do not stack computers of other's re-circulated or pr Occasionally clean the air foreign matter can block If the computer is to be of 	from excessive moisture, direct e specified operating range. earance on all vented sides of t the computer by blocking any v on top of each other or place co reheated air. ir vents on the front, back, and a the vents and limit the airflow. perated within a separate enclo operating guidelines listed abo	he computer to permit the requivents or air intakes. Imputers so near each other that any other vented side of the cortes soure, intake and exhaust ventility	ired airflow. at they are subject to each nputer. Lint, dust and other
Temperature Range	· ·	erating: 50° to 95° F (10° to 35° perating: -22° to 140° F(-30° to	,
Relative Humidity	Operating:	10% to 90% (non-condensing and 10% to 95% (non-condensing and 10% to 95\% to	at ambient)
Maximum Altitude (unpressurized)		Operating: 10,000 ft (3048 m) lon-operating: 30,000 ft (9144 n	- · ·
*NOTE: Operating temperature	e is de-rated 1.0 deg C per 300 ate of change is 10 deg C/Hr. T	m (1000 ft) to 3000 m (10,000 f	t) above sea level, no direct
Power Supply	Ultra-Slim Desktop	Small Form Factor	Convertible Minitower
Power Supply	200 watt custom power supply	240 watt custom power supply	365 watt custom power supply

Power Supply	Ultra-Slim Desktop	Small Form Factor	Convertible Minitower
Power Supply	200 watt custom power supply – Active PFC)	240 watt custom power supply – Active PFC	365 watt custom power supply – Active PFC)
Operating Voltage Range	90 – 264 VAC	90 – 264 VAC	90 – 264 VAC
Rated Voltage Range	100 – 240 VAC	100 – 240 VAC	100 – 240 VAC
Rated Line Frequency	50/60 Hz	50/60 Hz	50/60 Hz
Operating Line Frequency Range	47 – 63 Hz	47 – 63 Hz	47 – 63 Hz
Rated Input Current	4A	5A	6A
Heat Dissipation	Typical 340 btu/hr (86 kg-cal/hr) Maximum 1050 btu/hr (265 kg-cal/hr)	Typical 340 btu/hr (86 kg-cal/hr) Maximum 1260 btu/hr (318 kg-cal/hr	Typical 375 btu/hr (95 kg-cal/hr) Maximum 1916 btu/hr (483 kg-cal/hr)
Power Supply Fan	70mm variable speed	80mm variable speed	92mm variable speed
Energy Star Compliant	X	X	X
Blue Angel Compliant (<5w in S5 – Power Off)	X	X	X
FEMP Standby Power Compliant (<2W in S5 – Power Off)**	Х	X	X
Power Consumption in ES Mode – Suspend to RAM (S3) (Instantly Available PC)	< 3W	< 3W	< 3W



Technical Specifications

Environmental and Mechanical Engineering Support Centre (EMESC) – Intranet Web Site only http://env-webserver.ccm.cpqcorp.net/EMESC/default.htm

****NOTE:** Power consumption in the Off/Apparent Off mode is measured and reported with the network interface controller "Wake on LAN" feature disabled in F10 Setup (default is "enabled").

ROM BIOS Information

Key features of the HP BIOS in the dc7600 include:

- Deployment and manageability HP BIOS provides several technologies that help integrate the HP Business desktop computer into the enterprise, such as PXE, remote configuration, remote control, and F10 Setup support for 12 languages.
- Stability HP BIOS supports the HP stable product roadmap by releasing only critical BIOS changes to the factory and advanced change notification.
- Security HP BIOS offers a robust and flexible set of security features to help the system administrator secure their systems from removal of sensitive data, and help prevent access by unauthorized users, subversion of OS security policies, removal of hardware, flash of rogue BIOS images, master boot record viruses, and attacks on BIOS settings.
- Thermal and power management The HP BIOS provides and enables thermal and power management technologies to assist in operating the HP Business Desktop computer in any enterprise environment.
- Serviceability HP BIOS provides diagnostic and detailed service information.
- Upgrades and recovery HP BIOS provides numerous ways to upgrade HP Business Desktop computers, including BIOS updates from within DOS (ROMPAQ, Flashlite), BIOS updates from within Windows (CPQFlash, SSM), and failsafe recovery.

Additional HP BIOS Features

- Power-On password Helps prevent an unauthorized user from powering on the system. After a power-on password is established, the user is required to type the password during the power-on process.
- Administrator password Also known as the setup password, this helps prevent unauthorized changes to the system configuration. If the administrator password is not known, the BIOS version cannot be changed and changes cannot be made to BIOS settings using F10 setup or under the OS.
- Advanced Configuration and Power Interface (ACPI) Represents a significant innovation in power and configuration management, allowing operating systems and applications to manage power based on activity and usage. HP Compaq dc7600 models use ACPI to provide power conservation features under Windows XP.

Other Features	Description
ACPI-Ready Hardware	Advanced Configuration and Power Management Interface (ACPI).
	 Allows the system to wake from a low power mode. Controls system power consumption, making it possible to place individual cards and peripherals in a low-power or powered-off state without affecting other elements of the system.
SMBIOS Ver. 2.4	System Management BIOS, previously known as DMI BIOS, for system management information
Wired for Management Support	Intel-driven, industry-wide initiative to make Intel architecture-based PCs, servers and mobile computers more inherently manageable right out of the box and over the network
Dual-State Power Button	Power button acts as both an on/off button and suspend-to-sleep button



Technical Specifications

Serviceability Features of System				
Dual Color Power LED on Front of Co	mputer (Indicates Normal Operations and F	ault Conditions)		
Diagnostic LED Explanation Table	Number of 1-second red LED blinks followed by 2-second pause, then repeats: 2-processor thermal protection activated 3-processor not installed 4-power supply failure 5-memory error 6-video error 7-PCA failure (ROM detected failure prior to video) 8-invalid ROM, bootblock recover mode			
System/Emergency ROM	Flash ROM	CMOS Battery Holder for easy Replacement		
 Flash Recovery with Video Configuration Record SW 	5 Aux Power LED on System PCA	 Processor ZIP Socket for easy Upgrade 		
Over-Temp Warning on Screen (Requires IM Agents)	Clear Password Jumper	DIMM Connectors for easy Upgrade		
OS CD (Restore OS CD)	Clear CMOS Button	 NIC LEDs (integrated) (Green & Amber) 		
Restore CD				

Serviceability Features of Chassis		
Dual Colour Power and HD LED – To Indicate Normal Operations and Fault Conditions	Colour coordinated cables and connectors	 Tool-less Hood Removal
Front power switch	 System memory can be upgraded without removing the system board or any internal components 	 Tool-less Hard Drive, CD & Diskette Removal
Green Pull Tabs, and Quick Release Latches for easy Identification		 Tool-less System Board Removal

NOTE: Thumb screw release mechanism is used with the Ultra-slim Desktop chassis cover.

Feature	Description		
ASF 2.0 support (Alert Standard Format)	Industry-standard specification for network alerting in operating system-absent environments		
Towerable	Product can be oriented as a tower (in addition to desktop orientation)		
Drive Self Tests (DPS)	 Drive Protection System A diagnostic hard drive self test. It scans critical physical components and every sector of the hard drive for physical faults and then reports any faults to the user. Running independently of the operating system, it can be accessed through a 		
DPS Access through F10 Setup during Boot	 Windows-based diagnostics utility or through the computer's setup procedure. It produces an evaluation on whether the hard drive is the source of the problem and needs to be replaced. The system expands on the Self-Monitoring, Analysis, and Reporting Technology (SMART), a continuously running systems diagnostic that alerts the user to certain types of failures 		



Technical Specifications

(Self-Monitoring, Analysis and	Allows hard drives to monitor their own health and to raise flags if imminent failures were predicted
Reporting Technology)	
SMART I – Drive Failure Prediction	 Predicts failures before they occur. Tracks fault prediction and failure indication parameters such as re-allocated sector count, spin retry count, calibration retry
SMART II – Off-Line Data Collection	count
SMART III – Off-Line Read Scanning with Defect Reallocation	• By avoiding actual hard drive failures, SMART hard drives act as "insurance" against unplanned user downtime and potential data loss from hard drive failure



Technical Specifications - Audio

High Definition Audio	Туре	Integrated
-	High Definition Stereo Codec	Yes – Realtek ALC 260
	Audio Jacks	Microphone-In (64-K ohm Input Impedance); front and rear stereo analog microphone ports available except for USDT, which has front stereo microphone only
		Line-In (64-K ohm Input Impedance)
		Line-Out * (200 ohms Output Impedance, expects at least a 10-K ohm load)
		Headphone-Out (1 Ohm Output Impedance, expects at least a 32 ohm load)
	NOTE: *Internal Speaker powered externally.	Amplifier is for Internal Speaker only. External Speakers need to be
	Sampling	8 kHz – 192 kHz
	Wavetable Syntheses (software)	Yes – Uses OS soft wavetable
	Analog Audio	Yes
	Number of Channels on Line-Out (mono/stereo)	Stereo (Left & Right channels)
	Internal Audio Speaker Power Rating	1.5 W
	Internal Speaker	Yes
	External Speaker Jack (Line-Out)	Yes



Technical Specifications - Communications

Integrated Broadcom	Connector	RJ-45
NetXtreme Gigabit	Controller	Broadcom 5752 PCI-Express LAN Controller
Ethernet	Memory	Integrated 96Kb frame buffer memory
	Data rates supported	10/100/1000 Mbps
	Compliance	IEEE 802.1P, 802.1Q, 802.2, 802.3, 802.3AB and 802.3u compliant, 802.3x flow control
	Bus architecture	PCI-E
	Data path width	Single channel, PCI-E
	Data transfer mode	Bus-master DMA
	Hardware certifications	FCC, B, CE, TUV- cTUVus Mark Canada and United States, TUV- GS Mark for European Union
	Power requirement	3.1 watts @ +3.3V AUX supply with 5V tolerance
	Boot ROM support	Yes
	Network transfer mode	Full-duplex
		Half-duplex (not available for the 1000BASE-T transceiver)
	Network transfer rate	10BASE-T (half-duplex) 10 Mbps
		10BASE-T (full-duplex) 20 Mbps
		100BASE-TX (half-duplex) 100 Mbps
		100BASE-TX (full-duplex) 200 Mbps
		1000BASE-T (full-duplex) 2000 Mbps
	Environmental	Operating temperature 32° to 131°F (0° to 55° C)
		Operating humidity 85% at 131° F (55° C)
	Management capabilities	ACPI, WOL and DMI 2.0, PXE 2.0, WfM 2.0, Broadcom mgmt utility
	Alerting	N/A
Intel PRO/1000 GT	Connector	RJ-45
Gigabit PCI NIC	Controller	Intel 82541PI Gigabit Controller
	Memory	Integrated 64KB configurable transmit receive buffer memory
	Data rates supported	10/100/1000 Mbps
	Compliance	IEEE 802.1P, 802.1Q, 802.2, 802.3, 802.3AB and 802.3u compliant, 802.3x flow control
	Bus architecture	PCI 2.3
	Data path width	32-bit, 33/66 MHz bus interface
	Data transfer mode	Bus-master DMA
	Hardware certifications	FCC, B, CE, TUV- cTUVus Mark Canada and United States, TUV- GS Mark for European Union
	Power requirement	(800mA) 4watts @ +5VDC
	Boot ROM support	Yes



Technical Specifications - Communications				
	Network transfer rate 10BASE-T (half-duplex) 10 Mbps 10BASE-T (full-duplex) 20 Mbps 100BASE-TX (half-duplex) 100 Mbps 100BASE-TX (full-duplex) 200 Mbps 1000BASE-T (full-duplex) 2000 Mbps (actual rate limited by PCI Bus)			
	Environmental	Operating temperature Operating humidity	32° to 131°F (0° to 55° C) 85% at 131° F (55° C)	
	Dimensions	6.4 x 4.8 x 0.8 in (16.3 x 12.1 x 1.9		
	Management capabilities	ACPIWOL and DMI 2.0, S5 WOL,	,	
HP Wireless A+G PCI	Wireless A+G PCIDimensions4.99 x 2.54 x 0.71 in (126.8 x 64.4 x 18.0 mm)Weight0.268 lb (65 g)ControllerAtheros AR5414X chipsetsystem interfacePCI Spec 2.2Network standardIEEE 802.11a/b/g		x 18.0 mm)	
	Frequency band	5.1500 to 5.8500 GHz		
		2.4000 to 2.4835 GHz		
		2.4465 to 2.4835 GHz (Europe, Middle East, Asia and As excluding Japan)		
2.4000 to 2.4697 GHz (Japar		2.4000 to 2.4697 GHz (Japan)		
	Operating temperature	32° to 140° F (0° to 60° C), operat	ing	
	Storage temperature	-4° to 176° F (-20° to 80° C), non-c	operating	
	Humidity	10% to 85% non-condensing		
	Operating voltage	5V ± 5%		
	Power consumption	Tx/Rx peak 560/250mA @ 3.3V (m	nax.)	
	Output power (approximately)	15 dBM ±2dB		
	Receive sensitivity	-90dBm at 11 Mbps (typical)		
	Data transfer rate	Standard rates of 1, 2, 5.5, 11, 6, 9 Mode108-Mbps), 12, 18, 24, 48, 54 and Super AG	
	Spreading	DSSS (Direct Sequence Spread Spectrum)		
	Security	64(40h) bit, 128(104h) bit, WPA, IE Microsoft PEAP,TKIP, WEP.	EE802.1X, AES-OCB, AES-CCM,	
	Antenna	External 5dBi antenna		
	Throughput	108 Mbps (only with Belkin 54G or above router that supports 108 Mbps speed)	200 ft (60.96 m) – Indoor	
		54 Mbps	200 ft (60.96 m) – Indoor	
		11 Mbps	200 ft (60.96 m) – Indoor	
	Certifications	Wi-Fi certified		



Technical Specifications - Communications			
	Certifications for use by country	North America: United States, Canada Europe: Austria, Belgium, Cyprus, Denmark, Finland, France, Germany, Greece, Iceland, Ireland, Italy, Liechtenstein, Luxembourg, Netherlands, Norway, Portugal, Spain, Sweden, Switzerland, United Kingdom Australia New Zealand	
2006 Agere PCI 56K International	Data Transmission	Technology speeds: 56,000 Kbps maximum downstream data, controllerless	
SoftModem		bgy refers to download speeds only and requires compatible modems at tions may limit modem speed. FCC limitations allow a maximum of 53 ansmissions.	
	Data Speeds	(Upload only) 33,600/31,200/28,800/26,400/21,600/19,200/16,800/14,400/12,000/ 9,600/7,200/4,800/2,400/1,200/300	
	Data Standards	ITU-T V.90, ITU-T, ITU-T V.34, V.44, V.42, V.42bis21, V.32bis, Bell 212A, and Bell 103	
	Fax Speeds	14,400/12,000/9,600/7,200/4,800/2,400/1,200/300 b/s	
	Fax Mode Capabilities	ITU-T T.31 class 1 FAX, V. 17, V.29, V.27ter, and V.21 Channel 2	
	Error Correction and Data Compression	V.44, 42bis, V.42 and MNP2-5	
	Power Management	ACPI; PPMI 1.1 and wake support with PME and Vaux; meets PCI 2.3 requirements and PC 2001 requirements	
	Upgradeability	Driver upgradeable for future enhancements	
	Video	ITU-T V.80 video ready interface	
	Other	TIA/EIA 602 standard AT command set	
		Integrated DTE interface with speeds of up to 115.2 Kbps, parallel 16550a UART-compatible interface	
		Optional ring wakeup signal	
	Operating Temperature	e 32° to 158° F (0° to 70° C)	
	Operating Humidity	20% to 90%, non-condensing	
	Power	Requires a 3.3-V auxiliary power rail on PCI bus	
		Uses only one PCI load (i.e., one grant/request pair), one shared IRQ, one electrical load	
	Chipset	Agere Systems SV92PL – Integrated PCI interface with 5-V tolerant buffers and CardBus support	
	Dimensions (L X H)	Complies with PCI low profile specifications-6.7 x 2.3 in (17.0 x 5.8 cm) and supports high- and low-profile brackets	
	Connection	Single RJ-11 connector	
	Other Features	Digital line protection, call progress monitoring via on-board piezo device, support for high profile and low profile brackets, PnP ID support	
	Safety	UL recognized to UL 1950, 3rd edition (U.S. and Canada); IEC 950 (TUV, NEMKO, DEMKO, SEMKO); CE Mark, EC 950 (TUV, NEMKO, DEMKO, SEMKO, CE mark	
	EMC	FCC Part 15, IC ES003, EN 55022, 3rd edition, EN 55024, annex A, EN 61000-4-6, EN 61000-4-8	



Technical Specifications - Communications

Telecom	FCC Part 68, IC-CS-03 (Canada); Worldwide PTT approvals Not available in Korea or the Republic of South Africa.
Health	Bare PCB material compliant to 94V-0 or better (marked as such)
Other	PC 2001 compliant, PCI version 2.3, WHQL approved; ACPI compliant



Technical Specifications - Graphics Integrated Graphics 3D/2D Controller Microsoft DirectX® 9 based with support for Pixel Shader 2.0, 4:1 **Media Accelerator 950** anisotropic filtering, Gaussian texture filtering, shadow maps, volumetric textures, double-sided stencil buffers, and 4 pixel pipes. VGA Controller Integrated PCI Express[™] x16 (Internal graphics is automatically disabled if an Bus Type external PCIE or PCI graphics card is installed. If the external graphics card is installed in a PCI slot, the internal graphics can be re-enabled using the system's BIOS setup utility. If the external graphics card is installed in the PCI Express[™] slot, the internal graphics cannot be enabled). RAMDAC Integrated, 400 MHz Memory Graphics memory is shared with system memory. Graphics memory usage can vary from 8-128 MB depending on the amount of system memory installed and system load. 8 MB is pre-allocated for graphics use at system boot time. Additional memory is allocated for graphics using Intel's Dynamic Video Memory Technology (DVMT) to balance the optimum amount of memory between graphics and other system use. Memory < 256 MB: 8 MB pre-allocated (for DOS) + 24 MB DVMT : max frame buffer of 32 MB 256 MB <= Memory: 8 MB pre-allocated + 120 MB DVMT : max frame buffer of 128 MB Controller Clock Speed 400 MHz **Overlay Planes** Single overlay support with 5x3 filtering Maximum Colour Depth 32 bits/pixel Maximum Vertical 85 Hz at up to 1920x1440, 85Hz at 2048x1536. Varies with mode and **Refresh Rate** configuration. See table below. **Multi-display Support** Support for one CRT via the motherboard's VGA connector. Support for an additional DVI-D display via the optional DVI ADD2 card. Dual independent displays and dual synchronous (Twin or Clone mode) displays are supported. Graphics/Video API Microsoft DirectX®9, DirectXVA®, VMR9, GDI/GDI+; OpenGL® 1.4. Support Resolutions Resolution Maximum Refresh Rate (Hz) Supported¹ **Analog Monitor Digital Monitor** 640 x 480 85 60 800 x 600 85 60 85 1024 x 768 60 1280 x 1024 85 60 1600 x 1200 85 60 1920 x 1080 85 60 1920 x 1200 85 60 1920 x 1440 85 60 2048 x 1536 85 60

1 Modes listed are supported with a single active display. The supported mode list for multiple active displays is a subset of this list. Not all modes will support video playback and some supported modes may use software MC (motion compensation) rather than hardware MC. Not all modes will support 3D acceleration depending on the system configuration (e.g., resolution selected, size of frame buffer, number of installed memory modules, etc.).

NOTE: Other resolutions and refresh rates may be selectable but are not recommended.



Technical Specifications - Graphics

DVI ADD2 Graphics Models		DY674A Intel DVI ADD2 adapter for Convertible Minitower and Small Form Factor					
	Form Factor DVI-D Connector		Low-profile card Compliant with DDWG (Digital Display Working Group) and VESA specifications for a single-link digital DVI (DVI-D) connector.				
	Dual Head Su	pport	Yes, v	when used with	the integrated	VGA connector	
Display Devices Supported		HP L' HP L' HP L' HP L' HP L'	Yes, when used with the integrated VGA connector HP L1530 HP L1740 HP L1755 HP L1940 HP L1955 HP L2035				
	NOTE: The DV VESA standard				ormance with a	iny display that r	neets applicable
	Colour Depth		All mo	odes support 8-b	opp, 16-bpp, a	nd 24-bpp colou	r depths
	Host Interface Connector Dot Clock Display Modes Resolution Blanking		Mech Comp	Mechanically compliant with PCI-E standard Complies with the Intel ADD2 and Intel Serial Digital Video Output (SDVO) specifications			
			165 N	1Hz maximum			
			Supports display modes that require up to 165-MHz bandwidth on the link, as shown in the following table.				bandwidth on the
				60-Hz LCD	60-Hz	75-Hz	85-Hz
				5% reduced	GTF	GTF	GTF
	640 x 480	VGA		Yes	Yes	Yes	Yes
	800 x 600	SVGA		Yes	Yes	Yes	Yes
	1024 x 768	XGA		Yes	Yes	Yes	Yes
	1280 x 1024	SXGA		Yes	Yes	No	No
	1600 x 1200	UXGA		Yes	Yes	No	No
ATI RADEON X300 SE PCI Express (PCIe x16)	Models		ATI R TV ou		SE PCI Expres	s 128-MB DDR	single head DVI with
Graphics	Bus Type		PCI Express (x16 lanes)				
	Maximum Ver Refresh Rate	tical	85 Hz	Z			
	Display Suppo	ort	Integ	rated 400MHz R	AMDAC		
	Display Max R	Resolutior	n 2048 x 1536				
	Board Display Options		128 MB Card Display Option				
			DVI-I	+ TV			
			A, D∖ DVI-I	/I-D or DVI-I cor	nnector)	-	at panel (using DVI- connector and DVI-I
			TV C adapt		pin mini-DIN (a	also allowing 4-p	in S-Video without



Technical Specifications - Graphics

	Board Configuration 128 MB Frame Buffer	Specification	Description		
		Graphics Chip	RADEON X300 SE PCI Express		
		Core clock	200 MHz		
		Memory clock	200 MHz		
		Frame buffer	128 MB DDR		
		Memory I/O	64 bit		
		Memory Configuration	4 pcs 16M x 16 DDR		
	Memory Type	DDR1			
	Maximum Memory	128MB			
	Core Power	10 W (Max ASIC power) 18 W (Max Board power			
	Option Kit Contents	ATI RADEON X300 SE bracket attached Low profile bracket Software CD with graphi Warranty documentation			
ATI RADEON X1300	Bus Type	PCI Express (x16 lanes)	· · · · · · · · · · · · · · · · · · ·		
PCIe Graphics Card (256 MB)	Maximum Vertical Refresh Rate	85 Hz			
	Display Support	Integrated 400MHz RAMDAC			
	Display Max Resolution 2048 x 1536				
	Board Display Options DVI-I + TV				
		A, DVI-D or DVI-I conne DVI-I supports analog C to VGA dongle)	RT or flat panel (with VGA connector and DVI-I		
		•	mini-DIN S-video connector		
	Board Configuration	Specification	Description		
	128 MB Frame Buffer	Graphics Chip	RV515		
		Core clock	450 MHz		
		Memory clock	250 MHz		
		Frame buffer	256 MB DDR2		
	Languages supported	Czechoslovakian, Danis Hebrew, Hungarian, Itali	Arabic, Chinese Simplified, Chinese Traditional, h, Dutch, Finnish, French, German, Greek, an, Japanese, Korean, Norwegian, Polish, panish, Swedish, Thai, Turkish		
	Core Power	25 W (Max board power)		
	Option kit contents	 ATI RADEON X13 attached Low profile bracke DVI-to-VGA Adapi Software CD with Warranty docume 	ter graphics drivers		



Technical Specifica	tions - Graphics			
	Compliance standards	 EMC Emissions: a) FCC Part 15, Subpart B – Unintentional Radiators, Class B Computing Devices for Home & Office Use b) CISPR22: 1997/EN 55022:1998 – Class B – Limits and methods of measurement of radio disturbance characteristics of Information Technology Equipment c) Canadian Standard ICES-003 is equivalent to CISPR22 d) Taiwanese Standard BSMI e) Japanese VCCI f) Australian C-Tick 		
			5024:1998 – Information Technology Equipment - tics – Limits and Methods of Measurement.	
			N 60950 (EU): Safety of Information Technology Electrical Business Equipment. All boards meet requirements.	
ATI RADEON X1600XT	Bus Type	PCI Express (x16 lan	es)	
(256 MB DH) FH PCIe Graphics Card	Maximum Vertical Refresh Rate	85 Hz		
	Display Support	Integrated 400 MHz F	RAMDAC	
	Display Max Resolution	n 2560 x 1600 digital, 2	2048 x 1536 analog	
	Board Display Options		rt supports dual link DVI). DVI-I supports an analog n a VGA connector via the provided DVI-I to VGA	
		4-pin mini-DIN S-vide	eo connector for TV output	
	Board Configuration	Specification	Description	
		Graphics chip	RV530	
		Core clock	590 MHz	
		Memory clock	690 MHz	
		Frame buffer	256 MB GDDR3, 128 bit wide	
	Core Power	56 W (Max board pov	ver)	



Technical Specifications - Graphics

1	,	
NVIDIA Quadro NVS 285 128-MB PCle Dual Head	Form Factor	Low profile, both ATX and low profile brackets included
	Graphics Controller	Integrated Quadro 285 2D graphics processor unit (GPU)
	Bus Type	PCI-Express
	Memory	128 MB DDR (64 MB local frame buffer plus 64 MB of system memory via TurboCache)
	Connector	DMS-59 to dual-DVI Y-cable or dual-VGA Y-cable
	Dimensions	Low-profile, 2.586 x 6.6 in (6.57 x 16.76 cm)
	Multi-monitor Support	Dual analog or digital monitors
	RAMDAC	Dual 350 MHz (integrated)
	Maximum Pixel Clock	350 MHz
	Overlay Planes	One 16-bit Video overlay plane
	High-definition Video Processor (HDVP)	Full screen, full frame video playback of HDTV and DVD content DVD-ready motion compensation for MPEG-2 Independent hardware colour controls for video overlay Hardware colour-space conversion (YUV 4:2:2 and 4:2:0) IDCT motion compensation 5-tap horizontal by 3-tap vertical filtering 8:1 up/down scaling
	Available Graphics Drivers	Microsoft Windows 2000 and Microsoft Windows XP (Provides full native Dual View mode, Span or Big Desktop mode, and Clone mode) HP qualified drivers may be preloaded or available from the HP support Web site: http://www.hp.com/country/us/en/support.html?pageDisplay=drivers
	Analog Resolution	Maximum Refresh Rate
	640 x 480	240 Hz
	800 x 600	240 Hz
	1024 x 768	240 Hz
	1152 x 864	170 Hz
	1280 x 1024	150 Hz
	1600 x 1200	100 Hz 85 Hz
	1920 x 1080 1920 x 1200	85 Hz
	1920 x 1440	75 Hz
	2048 x 1536	60 Hz
	Digital Resolution	Maximum Refresh Rate
	640 x 480	75 Hz
	800 x 600	75 Hz
	1024 x 768	75 Hz
	1152 x 864	60 Hz
	1280 x 1024	60 Hz
	1600 x 1200	60 Hz
	1900 x 1200	60 Hz



Technical Specifications - Graphics

NVIDIA Quadro NVS 280 64MB PCI Dual Head	Form Factor Graphic Controller	Low profile (both ATX and low profile brackets included) Integrated Quadro 280 2-D graphics processor unit (GPU)
	Bus type	PCI
	RAMDAC	Dual 350 MHz integrated
	Memory	64 MB DDR with frame buffer and Texture storage
	Connector	Single High-density DMS-59 Connector
	Dimensions	Low-profile, 2.586 x 6.6 in (6.57 x 16.76 cm)
	Controller clock speed	250 MHz
	Colour depth	32-bits/pixel max
	Overlay planes	One 16-bit Video overlay plane
	Maximum vertical refresh rate	85 Hz
	Multi-monitor support	Dual analog or digital monitors
	Dual DVI Support	Yes (with kit DL139A)
	High-definition Video Processor (HDVP)	Full-screen, full-frame video playback of HDTV and DVD content DVD-ready motion compensation for MPEG-2 Independent hardware colour controls for video overlay Hardware colour-space conversion (YUV 4:2:2 and 4:2:0) IDCT motion compensation
	Available graphics drivers	Microsoft Windows 2000 and Microsoft Windows XP (Provides full native Dual View mode, Span or Big Desktop mode, and Clone mode)
	NOTE: HP qualified drive	ers may be preloaded or available from the HP support Web site:

NUIL: HP qualified drivers may be preloaded or available from the HP support Web http://welcome.hp.com/country/us/eng/software_drivers.html.

Analog Resolution	Maximum Refresh Rate
640 x 480	240 Hz
800 x 600	240 Hz
1024 x 768	200 Hz
1600 x 1200	170 Hz
1600 x 1200	150 Hz
1600 x 1200	100 Hz
1920 x 1200	85 Hz
1920 x 1200	85 Hz
1920 x 1440	75 Hz
2048 x 1536	60 Hz
Digital Resolution	Maximum Refresh Rate
640 x 480	75 Hz
800 x 600	75 Hz
1024 x 768	75 Hz
1152 x 864	60 Hz
1280 x 1024	60 Hz
1600 x 1200	60 Hz (primary only)



Technical Specifications - Graphics

NVIDIA Quadro NVS 55	Form Factor	Low profile, both ATX and low profile brackets included
64MB PCI DVI with TV-	Graphic Controller	Integrated Quadro NVS 55 Graphics Processor Unit (GPU)
Out	Bus type	PCI 2.1, 32-bit, 5V
	Memory	64 MB DDR
	Connectors	Single DVI-I connector Single S-Video connector
	Dimensions	Low profile, 2.586 x 6.6 in (6.57 x 16.76 cm)
	Controller clock speed	250 MHz
	Memory speed	200 MHz
	Colour depth	32-bits/pixel max
	Overlay planes	One 16 bit video overlay plane
	Maximum vertical refresh rate	85 Hz
	Maximum pixel clock	Analog output: 350 MHz Digital output: 162 MHz
	Single DVI Support	Yes
	TV out support	Yes (S-Video 4 pin mini-Din)
	High-definition Video Processor (HDVP)	Full screen, full frame video playback of HDTV and DVD content DVD-ready motion compensation for MPEG-2 Independent hardware colour controls for video overlay Hardware colorspace conversion (YUV 4:2:2 and 4:2:0) IDCT motion compensation Up to 5-tap horizontal by 3-tap vertical filtering
	Agency Approvals	ACA C-tick, BSMI, CE Mark, FCC, ICES/C.I.S.P.R, MIC, UL, VCCI
	Available graphics drivers	Microsoft Windows 2000 and Microsoft Windows XP HP qualified drivers may be preloaded or available from the HP support Web site: <u>http://welcome.hp.com/country/us/eng/software_drivers.html</u>



Technical Specifications - Hard Drives

7200 rpm Serial ATA	250-GB	Consoity	250 050 250 016 bytes	
Hard Drives	230-90	Capacity	250,059,350,016 bytes	
		Height	1 in (2.54 cm)	· • • • •
		Width	Media diameter: 3.5 in (8 Physical size: 4 in (10.2	
		Interface	Serial ATA (3.0 Gb/s)	
		Synchronous Transfer Rate (Maximum)	Up to 3 Gb/s	
		Buffer	8 MB	
		Seek Time (typical	Single Track	1.0 ms
		reads, includes controller	Average	8.5 ms
		overhead, including settling)	Full-Stroke	18 ms
		Rotational Speed	7,200 rpm	
		Logical Blocks	488,397,168	
		Operating Temperature	41° to 131° F (5° to 55°	C)
	160-GB	Capacity	163,928,604,672 bytes	
		Height	1 in (2.54 cm)	
		Width	Media diameter: 3.5 in (8 Physical size: 4 in (10.2	
		Interface	Serial ATA (3.0 Gb/s)	
		Synchronous Transfer Rate (Maximum)	Up to 3 Gb/s	
		Buffer	8 MB	
		Seek Time (typical	Single Track	0.9 ms
		reads, includes controller	Average	9.3 ms
		overhead, including settling)	Full-Stroke	18 ms
		Rotational Speed	7,200 rpm	
		Logical Blocks	320,173,056	
		Operating Temperature	41° to 131° F (5° to 55°	C)



Technical Specifications - Hard Drives

80-GB	Capacity Height Width Interface Synchronous Transfer	80,026,361,856 bytes 1 in (2.54 cm) Media diameter: 3.5 in (8.89 c Physical size: 4 in (10.2 cm) Serial ATA (3.0 Gb/s) Up to 3 Gb/s	
	Rate (Maximum) Buffer	8 MB	
	Seek Time (typical	Single Track	2.0 ms
	reads, includes controller	-	9.3 ms
	overhead, including settling)	Full-Stroke	21 ms
	Rotational Speed	7,200 rpm	
	Logical Blocks	156,301,488	
	Operating Temperature	41° to 131° F (5° to 55° (C)
40-GB	Capacity Height Width	40,020,000,000 bytes 1 inch (2.54 mm) Media diameter: 3.5 in (8 Physical size: 4 in (10.2 d	
	Interface	Serial ATA	
	Synchronous Transfer Rate (Maximum)	Up to 1.5 Gb/s	
	Buffer	2 MB	
	Seek Time (typical	Single Track	1.0 ms
	reads, includes controller overhead, including	Average	8.5 ms
	settling)	Full-Stroke	18.0 ms
	Rotational Speed	7,200 rpm	
	Logical Blocks	78,165,360	
	Operating Temperature	41° to 131° F (5° to 55° (C)



Technical Specifications - Input/Output Devices

USB Standard Keyboard	Physical characteristics	Keys	104, 105, 106, 107, 109 layout (depending upon country)	
		Dimensions (L x W x H)	18.0 x 6.4 x 0.98 in (45.8 x 16.3 x 2.5 cm)	
		Weight	2 lb (0.9 kg) minimum	
	Electrical	Operating voltage	+ 5VDC ± 5%	
		Power consumption	50-mA maximum (with three LEDs ON)	
		System interface	USB Type A plug connector	
		ESD	CE level 4, 15-kV air discharge	
		EMI - RFI	Conforms to FCC rules for a Class B computing device	
		Microsoft® PC 99 - 2001	Functionally compliant	
	Mechanical	Languages	38 available	
		Keycaps	Low-profile design	
		Switch actuation	55-g nominal peak force with tactile feedback	
		Switch life	20 million keystrokes (using Hasco modified tester)	
		Switch type	Contamination-resistant switch membrane	
		Key-leveling mechanisms	For all double-wide and greater-length keys	
		Cable length	6 ft (1.8 m)	
		Microsoft PC 99 - 2001	Mechanically compliant	
		Acoustics	43-dBA maximum sound pressure level	
	Environmental	Operating temperature	50° to 122° F (10° to 50° C)	
		Non-operating temperature	-22° to 140° F (-30° to 60° C)	
		Operating humidity	10% to 90% (non-condensing at ambient)	
		Non-operating humidity	20% to 80% (non-condensing at ambient)	
		Operating shock	40 g, six surfaces	
		Non-operating shock	80 g, six surfaces	
		Operating vibration	2-g peak acceleration	
		Non-operating vibration	4-g peak acceleration	
		Drop (out of box)	26 in (66 cm) on carpet, six-drop sequence	
		Drop (in box)	42 in (107 cm) on concrete, 16-drop sequence	
	Approvals	UL, CSA, FCC, CE Mark,	, TUV, TUV GS, VCCI, BSMI, C-Tick, MIC	
	Ergonomic compliance	ANSI HFS 100, ISO 9241	I-4, and TUVGS	
	Kit contents	Keyboard, installation guide, warranty card, safety and comfort guid		



PS/2 Standard Keyboard	Physical characteristics	Keys	104, 105, 106, 107, 109 layout (depending upon country)
•		Dimensions (L x W x H)	18.0 x 6.4 x 0.98 in (45.8 x 16.3 x 2.5 cm)
		Weight	2 lb (0.9 kg) minimum
	Electrical	Operating voltage	+ 5VDC ± 5%
		Power consumption	50-mA maximum (with three LEDs ON)
		System interface	PS/2 6-pin mini din connector
		ESD	CE level 4, 15-kV air discharge
		EMI - RFI	Conforms to FCC rules for a Class B computing device
		Microsoft PC 99 - 2001	Functionally compliant
	Mechanical	Languages	38 available
		Keycaps	Low-profile design
		Switch actuation	55-g nominal peak force with tactile feedback
		Switch life	20 million keystrokes (using Hasco modified tester)
		Switch type	Contamination-resistant switch membrane
		Key-leveling mechanisms	For all double-wide and greater-length keys
		Cable length	6 ft (1.8 m)
		Microsoft PC 99 - 2001	Mechanically compliant
		Acoustics	43-dBA maximum sound pressure level
	Environmental	Operating temperature	50° to 122° F (10° to 50° C)
		Non-operating temperature	-22° to 140° F (-30° to 60° C)
		Operating humidity	10% to 90% (non-condensing at ambient)
		Non-operating humidity	20% to 80% (non-condensing at ambient)
		Operating shock	40 g, six surfaces
		Non-operating shock	80 g, six surfaces
		Operating vibration	2-g peak acceleration
		Non-operating vibration	4-g peak acceleration
		Drop (out of box)	26 in (66 cm) on carpet, six-drop sequence
		Drop (in box)	42 in (107 cm) on concrete, 16-drop sequence
	Approvals	UL, CSA, FCC, CE Mark	, TUV, TUV GS, VCCI, BSMI, C-Tick, MIC
	Ergonomic compliance	ANSI HFS 100, ISO 924	I-4, and TUVGS
	Kit contents	Keyboard, keyboard soft safety and comfort guide	ware media, installation guide, warranty card,
HP USB Smartcard Keyboard	Physical characteristics	Keys	104, 105, 106, 107, 109 layout (depending upon country)
		Form factor	USB basic Smart Card keyboard
		Colors	Carbonite/Silver
		Dimensions (H x W x D)	18.2 x 6.3 x 1.3 in (46.3 x 16.1 x 3.3 cm)

Technical Specifications - Input/Output Devices



Technical Specifications - Input/Output Devices

Weight2 lb (0.9 kg) minimumElectricalOperating voltage+ 5VDC ± 5%Power consumption100-mA maximum (with four LEDs ON)System interfaceUSB Type A plug connectorESDCE level 4, 15-kV air dischargeEMI - RFIConforms to FCC rules for a Class B computing deviceMechanicalLanguages30+ availableKeycapsLow-profile designSwitch actuation55 g nominal peak force with tactile feedbackSwitch life20 million keystrokes (using Hasco modified tester)Switch typeContamination-resistant membraneKey-leveling mechanismsFor all double-wide and greater-length keys mechanismsEnvironmentalOperating temperature50° to 122° F (10° to 50° C) Non-operating humidityNon-operating fumidity10% to 90% (non-condensing at ambient) Non-operating shock40 g, six surfaces A g, six surfacesNon-operating vibration2-g peak acceleration vibration4-g peak acceleration vibrationDrop (out of box)26 in (66 cm) on carpet, six-drop sequence Broup (in box)26 in (107 cm) on concrete, 16-drop sequence			
Power consumption100-mA maximum (with four LEDs ON)System interfaceUSB Type A plug connectorESDCE level 4, 15-kV air dischargeEMI – RFIConforms to FCC rules for a Class B computing deviceMicrosoft PC 99 – 2001Functionally compliantLanguages30+ availableKeycapsLow-profile designSwitch actuation55 g nominal peak force with tactile feedbackSwitch life20 million keystrokes (using Hasco modified tester)Switch typeContamination-resistant membraneKey-leveling mechanismsFor all double-wide and greater-length keys mechanismsCable length6 ft (1.8 m)Microsoft PC 99 - 2001Mechanically compliantAcoustics43-dBA maximum sound pressure levelOperating temperature50° to 122° F (10° to 50° C)Non-operating temperature-22° to 140° F (-30° to 60° C)Operating humidity10% to 90% (non-condensing at ambient)Non-operating shock40 g, six surfacesNon-operating shock80 g, six surfacesNon-operating vibration2-g peak accelerationVibration2-g peak accelerationVibration2-g peak accelerationVibration26 in (66 cm) on carpet, six-drop sequenceDrop (out of box)26 in (07 cm) on concrete, 16-drop	Els studio al	-	
System interfaceUSB Type A plug connectorESDCE level 4, 15-kV air dischargeEMI - RFIConforms to FCC rules for a Class B computing deviceMicrosoft PC 99 - 2001Functionally compliantLanguages30+ availableKeycapsLow-profile designSwitch actuation55 g nominal peak force with tactile feedbackSwitch life20 million keystrokes (using Hasco modified tester)Switch typeContamination-resistant membraneKey-leveling mechanismsFor all double-wide and greater-length keys mechanismsCable length6 ft (1.8 m)Microsoft PC 99 - 2001Mechanically compliantAcoustics43-dBA maximum sound pressure levelOperating temperature50° to 122° F (10° to 50° C)Non-operating temperature-22° to 140° F (-30° to 60° C)Operating shock40 g, six surfacesNon-operating shock80 g, six surfacesNon-operating shock80 g, six surfacesNon-operating vibration-2 g peak accelerationNon-operating vibration-2 g peak accelerationNon-operating vibration-2 g peak accelerationNon-operating vibration26 in (66 cm) on carpet, six-drop sequenceDrop (out of box)26 in (07 cm) on concrete, 16-drop	Electrical		
ESDCE level 4, 15-kV air dischargeEMI - RFIConforms to FCC rules for a Class B computing deviceMicrosoft PC 99 - 2001Functionally compliantLanguages30+ availableKeycapsLow-profile designSwitch actuation55 g nominal peak force with tactile feedbackSwitch life20 million keystrokes (using Hasco modified tester)Switch life20 million keystrokes (using Hasco modified tester)Switch lifeContamination-resistant membraneKey-leveling mechanismsFor all double-wide and greater-length keys mechanismsCable length6 ft (1.8 m)Microsoft PC 99 - 2001Mechanically compliant AcousticsAcoustics43-dBA maximum sound pressure levelOperating temperature50° to 122° F (10° to 50° C) temperatureNon-operating humidity10% to 90% (non-condensing at ambient) Non-condensing at ambient)Non-operating shock40 g, six surfaces Non-operating whorationOperating vibration2-g peak acceleration vibrationNon-operating vibration2-g peak acceleration vibrationNon-operating vibration2-g peak accelerationNon-operating vibration2-g peak accelerationNon-operating vibration2-g peak acceleration		•	
EMI - RFI Conforms to FCC rules for a Class B computing device Microsoft PC 99 - 2001 Functionally compliant Mechanical Languages 30+ available Keycaps Low-profile design Switch actuation 55 g nominal peak force with tactile feedback Switch life 20 million keystrokes (using Hasco modified tester) Switch type Contamination-resistant membrane Key-leveling For all double-wide and greater-length keys mechanisms Cable length 6 ft (1.8 m) Microsoft PC 99 - 2001 Mechanically compliant Acoustics 43-dBA maximum sound pressure level Operating temperature 50° to 122° F (10° to 50° C) Non-operating temperature 50° to 140° F (-30° to 60° C) temperature Operating humidity 10% to 90% (non-condensing at ambient) Non-operating humidity 10% to 90% (non-condensing at ambient) Non-operating shock 40 g, six surfaces Non-operating shock 80 g, six surfaces Non-operating vibration 2-g peak acceleration Non-operating vibration 2-g peak acceleration Non-operating vibration 2-g peak acceleration Non-operating vibration <		•	
MechanicalMicrosoft PC 99 - 2001Functionally compliantMechanicalLanguages30+ availableKeycapsLow-profile designSwitch actuation55 g nominal peak force with tactile feedbackSwitch life20 million keystrokes (using Hasco modified tester)Switch lifeContamination-resistant membraneKey-leveling mechanismsFor all double-wide and greater-length keys mechanismsCable length6 ft (1.8 m)Microsoft PC 99 - 2001Mechanically compliantAcoustics43-dBA maximum sound pressure levelOperating temperature temperature0° to 122° F (10° to 50° C)Non-operating humidity10% to 90% (non-condensing at ambient)Non-operating shock40 g, six surfacesNon-operating shock80 g, six surfacesNon-operating vibration2-g peak accelerationNon-operating vibration2-g pea		ESD	C C
MechanicalLanguages30+ availableKeycapsLow-profile designSwitch actuation55 g nominal peak force with tactile feedbackSwitch life20 million keystrokes (using Hasco modified tester)Switch typeContamination-resistant membraneKey-leveling mechanismsFor all double-wide and greater-length keys mechanismsCable length6 ft (1.8 m)Microsoft PC 99 - 2001Mechanically compliantAcoustics43-dBA maximum sound pressure levelOperating temperature50° to 122° F (10° to 50° C)Non-operating temperature-22° to 140° F (-30° to 60° C)Operating humidity10% to 90% (non-condensing at ambient)Non-operating shock40 g, six surfacesNon-operating shock80 g, six surfacesNon-operating vibration2-g peak accelerationNon-operating vibration2-g peak acceleration		EMI – RFI	
Key apsLow-profile designSwitch actuation55 g nominal peak force with tactile feedbackSwitch life20 million keystrokes (using Hasco modified tester)Switch typeContamination-resistant membraneKey-leveling mechanismsFor all double-wide and greater-length keys mechanismsCable length6 ft (1.8 m)Microsoft PC 99 - 2001Mechanically compliantAcoustics43-dBA maximum sound pressure levelOperating temperature50° to 122° F (10° to 50° C)Non-operating temperature-22° to 140° F (-30° to 60° C)Operating humidity10% to 90% (non-condensing at ambient)Non-operating shock40 g, six surfacesNon-operating shock80 g, six surfacesNon-operating vibration2-g peak accelerationNon-operating vibration2-g peak acceleration </th <th></th> <th>Microsoft PC 99 – 2001</th> <th>Functionally compliant</th>		Microsoft PC 99 – 2001	Functionally compliant
Switch actuation55 g nominal peak force with tactile feedbackSwitch life20 million keystrokes (using Hasco modified tester)Switch typeContamination-resistant membraneKey-leveling mechanismsFor all double-wide and greater-length keys mechanismsCable length6 ft (1.8 m)Microsoft PC 99 - 2001Mechanically compliant 43-dBA maximum sound pressure levelDerating temperature50° to 122° F (10° to 50° C) Non-operating temperatureOperating humidity10% to 90% (non-condensing at ambient) Non-coperating humidityNon-operating shock40 g, six surfaces Non-operating shockNon-operating vibration2-g peak acceleration 4-g peak acceleration vibrationNon-operating vibration2-g peak acceleration 4-g peak accelerationDrop (out of box)26 in (66 cm) on carpet, six-drop sequence Drop (in box)A2 in (107 cm) on concrete, 16-drop	Mechanical	Languages	30+ available
Switch life20 million keystrokes (using Hasco modified tester)Switch typeContamination-resistant membraneKey-leveling mechanismsFor all double-wide and greater-length keys mechanismsCable length6 ft (1.8 m)Microsoft PC 99 - 2001Mechanically compliantAcoustics43-dBA maximum sound pressure levelOperating temperature50° to 122° F (10° to 50° C)Non-operating temperature-22° to 140° F (-30° to 60° C)Operating humidity10% to 90% (non-condensing at ambient)Non-operating humidity20% to 80% (non-condensing at ambient)Operating shock40 g, six surfacesNon-operating shock80 g, six surfacesOperating vibration2-g peak accelerationNon-operating vibration2-g peak accelerationNon-operating vibration4-g peak accelerationNon-operating vibration26 in (66 cm) on carpet, six-drop sequenceDrop (in box)26 in (107 cm) on concrete, 16-drop		Keycaps	Low-profile design
Switch typeContamination-resistant membraneKey-leveling mechanismsFor all double-wide and greater-length keys mechanismsCable length6 ft (1.8 m)Microsoft PC 99 - 2001Mechanically compliantAcoustics43-dBA maximum sound pressure levelOperating temperature50° to 122° F (10° to 50° C)Non-operating temperature-22° to 140° F (-30° to 60° C)Operating humidity10% to 90% (non-condensing at ambient)Non-operating humidity20% to 80% (non-condensing at ambient)Operating shock40 g, six surfacesNon-operating vibration2-g peak accelerationNon-operating vibration4-g peak accelerationNon-operating vibration26 in (66 cm) on carpet, six-drop sequenceDrop (out of box)26 in (107 cm) on concrete, 16-drop		Switch actuation	55 g nominal peak force with tactile feedback
Key-leveling mechanismsFor all double-wide and greater-length keys mechanismsCable length6 ft (1.8 m)Microsoft PC 99 - 2001Mechanically compliantAcoustics43-dBA maximum sound pressure levelOperating temperature50° to 122° F (10° to 50° C)Non-operating temperature-22° to 140° F (-30° to 60° C)Operating humidity10% to 90% (non-condensing at ambient)Non-operating shock40 g, six surfacesNon-operating shock80 g, six surfacesOperating vibration2-g peak accelerationNon-operating vibration4-g peak accelerationNon-operating vibration26 in (66 cm) on carpet, six-drop sequenceDrop (in box)26 in (107 cm) on concrete, 16-drop		Switch life	
mechanismsCable length6 ft (1.8 m)Microsoft PC 99 - 2001Mechanically compliantAcoustics43-dBA maximum sound pressure levelOperating temperature50° to 122° F (10° to 50° C)Non-operating temperature-22° to 140° F (-30° to 60° C)Operating humidity10% to 90% (non-condensing at ambient)Non-operating humidity20% to 80% (non-condensing at ambient)Operating shock40 g, six surfacesNon-operating shock80 g, six surfacesOperating vibration2-g peak accelerationNon-operating vibration4-g peak accelerationDrop (out of box)26 in (66 cm) on carpet, six-drop sequenceDrop (in box)42 in (107 cm) on concrete, 16-drop		Switch type	Contamination-resistant membrane
Microsoft PC 99 - 2001Mechanically compliantAcoustics43-dBA maximum sound pressure levelOperating temperature50° to 122° F (10° to 50° C)Non-operating temperature-22° to 140° F (-30° to 60° C)Operating humidity10% to 90% (non-condensing at ambient)Non-operating humidity20% to 80% (non-condensing at ambient)Operating shock40 g, six surfacesNon-operating vibration2-g peak accelerationNon-operating vibration4-g peak accelerationDrop (out of box)26 in (66 cm) on carpet, six-drop sequenceDrop (in box)42 in (107 cm) on concrete, 16-drop		•	For all double-wide and greater-length keys
Acoustics43-dBA maximum sound pressure levelDperating temperature50° to 122° F (10° to 50° C)Non-operating temperature-22° to 140° F (-30° to 60° C)Operating humidity10% to 90% (non-condensing at ambient)Non-operating humidity20% to 80% (non-condensing at ambient)Operating shock40 g, six surfacesNon-operating shock80 g, six surfacesOperating vibration2-g peak accelerationNon-operating vibration4-g peak accelerationDrop (out of box)26 in (66 cm) on carpet, six-drop sequenceDrop (in box)42 in (107 cm) on concrete, 16-drop		Cable length	6 ft (1.8 m)
EnvironmentalOperating temperature50° to 122° F (10° to 50° C)Non-operating temperature-22° to 140° F (-30° to 60° C)Operating humidity10% to 90% (non-condensing at ambient)Non-operating humidity20% to 80% (non-condensing at ambient)Operating shock40 g, six surfacesNon-operating shock80 g, six surfacesOperating vibration2-g peak accelerationNon-operating vibration4-g peak accelerationDrop (out of box)26 in (66 cm) on carpet, six-drop sequenceDrop (in box)42 in (107 cm) on concrete, 16-drop		Microsoft PC 99 - 2001	Mechanically compliant
Non-operating temperature-22° to 140° F (-30° to 60° C)Operating humidity10% to 90% (non-condensing at ambient)Non-operating humidity20% to 80% (non-condensing at ambient)Operating shock40 g, six surfacesNon-operating shock80 g, six surfacesOperating vibration2-g peak accelerationNon-operating4-g peak accelerationNon-operating26 in (66 cm) on carpet, six-drop sequenceDrop (in box)26 in (107 cm) on concrete, 16-drop		Acoustics	43-dBA maximum sound pressure level
temperatureOperating humidity10% to 90% (non-condensing at ambient)Non-operating humidity20% to 80% (non-condensing at ambient)Operating shock40 g, six surfacesNon-operating shock80 g, six surfacesOperating vibration2-g peak accelerationNon-operating vibration4-g peak accelerationDrop (out of box)26 in (66 cm) on carpet, six-drop sequenceDrop (in box)42 in (107 cm) on concrete, 16-drop	Environmental	Operating temperature	50° to 122° F (10° to 50° C)
Non-operating humidity20% to 80% (non-condensing at ambient)Operating shock40 g, six surfacesNon-operating shock80 g, six surfacesOperating vibration2-g peak accelerationNon-operating vibration4-g peak accelerationNon-operating vibration26 in (66 cm) on carpet, six-drop sequenceDrop (in box)26 in (107 cm) on concrete, 16-drop			-22° to 140° F (-30° to 60° C)
Operating shock40 g, six surfacesNon-operating shock80 g, six surfacesOperating vibration2-g peak accelerationNon-operating vibration4-g peak accelerationDrop (out of box)26 in (66 cm) on carpet, six-drop sequenceDrop (in box)26 in (107 cm) on concrete, 16-drop		Operating humidity	10% to 90% (non-condensing at ambient)
Non-operating shock80 g, six surfacesOperating vibration2-g peak accelerationNon-operating vibration4-g peak accelerationDrop (out of box)26 in (66 cm) on carpet, six-drop sequenceDrop (in box)26 in (107 cm) on concrete, 16-drop		Non-operating humidity	20% to 80% (non-condensing at ambient)
Operating vibration2-g peak accelerationNon-operating vibration4-g peak accelerationDrop (out of box)26 in (66 cm) on carpet, six-drop sequenceDrop (in box)42 in (107 cm) on concrete, 16-drop		Operating shock	40 g, six surfaces
Non-operating vibration4-g peak accelerationDrop (out of box)26 in (66 cm) on carpet, six-drop sequenceDrop (in box)42 in (107 cm) on concrete, 16-drop		Non-operating shock	80 g, six surfaces
vibrationDrop (out of box)26 in (66 cm) on carpet, six-drop sequenceDrop (in box)42 in (107 cm) on concrete, 16-drop		Operating vibration	2-g peak acceleration
Drop (in box)42 in (107 cm) on concrete, 16-drop			4-g peak acceleration
		Drop (out of box)	26 in (66 cm) on carpet, six-drop sequence
		Drop (in box)	



Technical Specifica	ations - Input/Output	Devices		
	SMARTCARD function	Support	All ISO 7816 smart	cards
		Interface		ites to all ISO7816-1, 2, 3, oprocessor smart cards
		Chipset	SCM STCII	
		Standard APIs supported	PC/SC, EMV2000,	SET
		Power	and reader)	on (protects smart card liant with ISO7816 and -V cards
		Power consumption	keyboard with three	draw (50 mA for the e LEDs ON and 200-mA urrent using a high- art card)
	Communication	From card	Programmable from 9,600 baud to 115,200 baud	
			From computer	Up to 38,400 baud
	Landing mechanism	Contact device	Friction contact	
			Card insertions rating	Up to 100,000 insertion cycles
		Interface modes	SCM protocol	ns through USB port
		Reader performance interface	USB connection	
		Electro-magnetic	Europe	89/336/CEE guideline
		standards	USA	USAFCC part 15
HP PS/2 Scroll Mouse	Dimensions	3.8 x 6.3 x 11.6 cm (1.5 >	x 2.5 x 4.6 in)	
	Weight	4.44 oz (126 g)		
	Environmental	Operating temperature		,
		Non-operating temperature	22° to 140° F (-30°	to 60° C)
		Operating humidity	10% to 90% (non c	ondensing at ambient)
		Non-operating humidity	/ 20% to 80% (non c	ondensing at ambient)
		Operating shock	40 g, 6 surfaces	
		Non-operating shock	80 g, 6 surfaces	
		Operating vibration	2 g peak acceleration	วท
		Non-operating vibration	4 g peak acceleration	on
		Drop (out of box)	26 in (66 cm) on ca	rpet, 6-drop sequence
		Drop (out of box)	1 m on asphalt tile of sequence	over concrete, 6-drop



Technical Specifications - Input/Output Devices

ical opecifica	lions - input Output i	Devices	
	Electrical	Operating voltage	5 VDC ± 10%
		Power consumption	15 mA
		System consumption	PS/2 mini-din connector
		ESD	CE level 4, 15 kV air discharge
		EMI-RFI	Conforms to FCC rules for a Class B computing device
		Microsoft® PC99 - 2001	Functionally compliant
	Mechanical	Resolution	400 ± 20% DPI
		Tracking speed	10 in/s (25.4 cm/s) maximum
		Acceleration	100 in/s/s (2.54 m/s/s)
		Switch actuation	65 g nominal peak force
		Switch life	1,000,000 operations (using Hasco modified tester)
		Switch type	Low force micro-switches
		Tracking mechanism life	155 mi (250 km) at average speed of 10 in/s
		Cable length	6 ft (1.8 m)
		Microsoft PC99 - 2001	Mechanically compliant
	Scroll wheel	Width	8 mm
		Diameter	.99 in (25.2 mm)
		Maximum rotation speed	30 mm/s
		Switch type	Light force micro-switch
		Switch life	1 million operations
		Mechanical life	Minimum 200,000 revolutions
	Regulatory approvals	Compliant	UL, CSA, FCC, CE Mark, TUV, TUV GS, VCCI, BSMI, C-Tick, MIC
2 Optical Scroll	Dimensions (H x L x W)	3.95 x 6.21 x 11.7 cm (1.	56 x 2.44 x 4.61 in)
	Weight	4.44 oz (126 g)	
	Environmental	Operating temperature	-32° to 104°F (0° to 40° C)
		Non-operating temperature	-4° to 140°F (-20° to 60° C)
		Operating humidity	10% to 90% (non condensing at ambient)
			10% to 90% non condensing
		Operating shock	40 g, 6 surfaces
		Non-operating shock	80 g, 6 surfaces
		Operating vibration	2 g peak acceleration
		Non-operating vibration	4 g peak acceleration



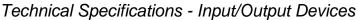
HP PS/2 Mouse

Drop (out of box)

80 cm height onto asphalt tile over concrete or equivalent, 5-drop in 5 direction except the

cable face

Technical Specifica	ations - Input/Output	Devices	
	Electrical	Operating voltage	5 VDC ± 10%
		Power consumption	100mA
		System consumption	PS/2 mini-din connector
		ESD	CE level 4, 15 kV air discharge
		EMI-RFI	Conforms to FCC rules for a Class B computing device
		Microsoft PC99 – 2001	Functionally compliant
	Mechanical	Resolution	400 ± 20% DPI
		Tracking speed	10 in/s (25.4 cm/s) maximum
		Acceleration	100 in/s/s (2.54 m/s/s)
		Switch actuation	61 g nominal peak force
		Switch life	3,000,000 operations (using Hasco modified tester)
		Switch type	Low force micro-switches
		Tracking mechanism life	155 mi (250 km) at average speed of 10 in/s
		Cable length	6 ft (1.8 m)
		Microsoft PC99 – 2001	Mechanically compliant
	Scroll wheel	Width	8 mm
		Diameter	1.01 in (25.6 mm)
		Maximum rotation speed	48 rats/sec
		Switch type	Light force micro-switch
		Switch life	1 million operations
		Mechanical life	Minimum 200,000 revolutions
	Regulatory approvals	Compliant	UL, CSA, FCC, CE Mark, TUV, TUV GS, VCCI, BSMI, C-Tick, MIC
HP USB Scroll Mouse	Environmental	Operating temperature	50° to 122° F (10° to 50° C)
		Non-operating temperature	-22° to 140° F (-30° to 60° C)
		Operating humidity	10% to 90% (non condensing at ambient)
		Non-operating humidity	20% to 80% (non condensing at ambient)
		Operating shock	40 g, 6 surfaces
		Non-operating shock	80 g, 6 surfaces
		Operating vibration	2 g peak acceleration
		Non-operating vibration	4 g peak acceleration
		Drop (out of box)	26 in (66 cm) on carpet, 6-drop sequence
		Drop (out of box)	1 m on asphalt tile over concrete, 6-drop sequence



Technical Specifications - Input/Output Devices

	Electrical	Operating voltage Power consumption	5 VDC ± 10% 15 mA
		System consumption	USB Type-A plug connector
		ESD	CE level 4, 15 kV air discharge
		EMI-RFI	Conforms to FCC rules for a Class B computing device
		Microsoft® PC99 - 2001	Functionally compliant
	Mechanical	Resolution	400 ± 20% DPI
		Tracking speed	10 in/s (25.4 cm/s) maximum
		Acceleration	100 in/s/s (2.54 m/s/s)
		Switch actuation	65 g nominal peak force
		Switch life	1,000,000 operations (using Hasco modified tester)
		Switch type	Low force micro-switches
		Tracking mechanism life	155 mi (250 km) at average speed of 10 in/s
		Cable length	6 ft (1.8 m)
		Microsoft PC99 - 2001	Mechanically compliant
	Scroll wheel	Width	8 mm
		Maximum rotation speed	30 mm/s
		Switch type	Light force micro-switch
		Switch life	1 million operations
		Mechanical life	Minimum 200,000 revolutions
	Regulatory approvals	Compliant	UL, CSA, FCC, CE Mark, TUV, TUV GS, VCCI, BSMI, C-Tick, MIC
HP USB Optical Scroll Mouse	Dimensions (H x L x W) Weight	1.5 x 4.5 x 2.5 in (3.8 x 1 0.27 lb (0.12 kg)	11.6 x 6.3 cm)

Cable length 72.8 in (185 cm) System requirements Microsoft Windows 95, 98, 2000, Me, and XP Available USB port



Technical Specifications - Optical Storage

16X DVD+/-RW	Height	5.25-inch, half-height, tra	av-load		
LightScribe Drive	Orientation	Either horizontal or vertical			
(Double Layer / Dual	Interface type	ATAPI/EIDE			
Format)	Disc recording capacity	8.5 GB DL or 4.7 GB standard			
	Dimensions (W x H x D) 5.9 x 1.7 x 8.0 in (15.0 x 4.4 x 20.3 cm)				
	Weight (max)	2.6 lb (1.2 kg)			
	Write speed	DVD+R	Up to 16X		
		DVD+RW	Up to 4X		
		DVD+R DL	Up to 2.4X		
		DVD-R	Up to 8X		
		DVD-RW	Up to 4X		
		CD-R	Up to 40X		
		CD-RW	Up to 24X		
	Read speed	DVD+R/-R/+RW/ -RW/+R DL	Up to 8X		
		DVD-ROM	Up to 16X		
		CD-ROM, CD-R	Up to 40X		
		CD-RW	Up to 32X		
	Access time (typical reads, including	Random	DVD: < 130 ms (typical), CD: < 120 ms (typical)		
	settling)	Full Stroke	DVD: < 240 ms (seek), CD: < 200 ms (seek)		
		Startup Time	Single-session: < 15 seconds (typical), Multi- session: < 30 seconds (typical)		
		Stop Time	< 4 seconds		
		Cache Buffer	2 MB (minimum)		
		Data Transfer Modes	ATA PIO mode 4 (16.7 MB/s); ATA Multi-word DMA mode 2 (16.7 MB/s); ATA UltraDMA Mode 3 (44.4 MB/s -default)		
	Power	Source	Four-pin, DC power receptacle		
		DC Power Requirement	t 5 VDC ± 5%-100 mV ripple p-p		
			12 VDC ± 5%-200 mV ripple p-p		
		DC Current	5 VDC (< 1000 mA typical, 1600 mA maximum)		
			12 VDC (< 600 mA typical, 1400 mA maximum)		
		Total Drive Power (standby mode)	< 2.5 Watt		
	Audio output	Line-Out	0.7 VRMS		
		Signal-to-Noise Ratio	74 dB		
		Channel Separation	65 dB		



Technical Specifications - Optical Storage

	Environmental conditions (operating - non-condensing)	Temperature Relative humidity Maximum wet bulb temperature	41° to 122° F (5° to 50° C) 10% to 90% 86° F (30° C)	
	System configuration	256 MB recommended 2	or or later with 128 MB of memory (required); 2-D or 3-D graphics cards on primary disk drive application software; second disk drive for	
	Regulatory approvals	MPC-3 compliant, multi-read requirements, ATA Spec X3T9.2, AT, Spec T13.1153D, ANSI C63.4-1992, UL 1950, ACA AS/NZS 3548 Bulletin No. 96A, CSA C22.2 No. 950-1995, CFR 47 C.I.S.P.R. Pu Class B, DHHS/FDA, EMKO-TSE 07/94, TUV EN60950, EN60825 MIC, BSMI-CNS 13438, CE, Microsoft PC2001 certification, Micros Logo for Windows XP and 2000.		
16X/48X DVD-ROM	Height	5.25-in, half-height		
Drive	Interface Type	ATAPI		
	•••	5.88 x 1.71 in (149.5 x 43.5 mm)		
	Disc Diameter	12 cm, 8 cm		
	Disc Thickness	1.2 mm		
	Track Pitch	1.6 µm (CD), 0.74 µm (C	VVD)	
	Disc Center Hole Diameter	15 mm		
	Disc Formats	DVD-ROM (single and dual layer); DVD-video; DVD-R versior 2.0; DVD-RW version 1.0 and 1.1; DVD-R multi-border; DVD- DVD+R, DVD+R DL; CD-ROM Mode 1 and 2; CD-DA; CD-R(Mode 2, Form 1 and 2; CD-extra; CD-text; CD-I Mode 2, Form CD-I ready; video CD, CD-bridge; PhotoCD (single and multi- CD-R; CD-RW		
	Disc Capacity	DVD-ROM	4.7 GB (DVD-5), 8.54 GB (DVD-9), 9.4 GB (DVD-10), 3.95 GB (DVD-R version 1.0), 4.7 GB (DVD-R version 2.0), 4.7 GB (DVD-RW version 1.0 and 1.1), 4.7 GB (DVD+RW), 4.7G (DVD+R), 8.5 GB (DVD+R DL)	
		CD-ROM	540 MB (Mode 1, 12 cm), 640 MB (Mode 2, 12 cm), 700 MB (80 minimum CD-R and CD-RW), 180 MB (8 cm)	
	Block Size (bytes)	DVD-ROM - 2048; CD-ROM Mode 0 - 2352; CD-ROM Mode 1 - 2352, 2340, 2336, 2048; CD-ROM Mode 2 - 2352, 2340, 2336, 2048		
	Access Times	DVD-ROM Single Layer	r 120 ms (typical)	
	(typical reads, including	CD-ROM Mode 1	90 ms (typical)	
	settling)	Full Stroke DVD	240 ms (seek) (typical)	
		Full Stroke CD	160 ms (seek) (typical)	
	Maximum Data	CD-ROM Read	7200 KB/s (up to 48X)	
	Transfer Rates	DVD-ROM Read	21,600 KB/s (16X) Max	



Technical Specifica	tions - Optical Stora	ge		
	Data Transfer Modes	PIO Mode 4 (16.6 MB/s); Multi-word DMA mode 2 (16.6 MB/s); UltraDMA Mode 3 (44.4 MB/s)		
	Power	Source	Four-pin, DC power receptacle	
		DC Power Requiremen	t 5 VDC ± 5% – 100 mV ripple p-p	
			12 VDC ± 5% – 200 mV ripple p-p	
		DC Current	5 VDC – <800 mA typical, < 1000 mA maximum	
			12 VDC – < 870 mA typical	
	Audio Output Level	0.7 Vrms (typical)		
	Configuration Jumper Block	Master, slave, and cable	select modes	
	Data Interface Connector	40-pin, shrouded and ke	yed, flat ribbon	
	Environmental	Temperature (operating) 41° to 122° F (5° to 50° C)	
	(all conditions non- condensing)	Relative Humidity (operating)	10% to 85%	
		Maximum Wet Bulb Temperature (operating	86° F (30° C))	
	Certifications, Approvals	ACA AS/NZS 3548 class VDE EN60950, EN 5502	ad certification, Microsoft WHQL certification, 8 B, CNS 13438, C.I.S.P.R. Pub 22, TUV or 22, EN55024, SEMKO, NEMKO, DEMKO, . 60950, and CSA C22.2 60950-2000.	
48X/32X Combo CD-	Orientation	Either horizontal or vertion	cal	
RW/DVD-ROM Drive	Disc Loading Mechanism	Half-height, tray load		
	Interface Type	ΑΤΑΡΙ		
	Dimensions—external (W x H x D)	5.77 x 1.71 x 7.36 in (14 bezel)	.66 x 4.34 x 18.69 cm) (external, excluding	
	Disc Diameter	12 cm, 8 cm		
	Disc Thickness	0.05 in (1.2 mm)		
	Track Pitch	1.6 μm (CD), 0.74 um (DVD)		
	Disc Center Hole Diameter	0.6 in (15 mm)		
	Reference Scanning Velocity	1.2 m/s (CD); 3.49 m/s (DVD SL); 3.84 m/s (DVD DL)	

Technical Specifications - Ontical Storage



Technical Specifications - Optical St	orage	
Read Only Disc Parameters	Formats and Modes Supported	CD-ROM-Mode 1; CD-ROM XA-Mode 2; CD- Bridge; CD digital audio; CD Extra; Photo CD (single and multi-session); video CD; DVD (single- and double-layer); DVD-R; DVD-RW; DVD-RW Multi-Border; DVD+R; DVD+R Multi- Session, and DVD+RW
	Capacity	180 MB (8 cm); 540 MB (12 cm); 650 MB (12 cm); 700 MB (12 cm); 4.7 GB (DVD-5); 8.54 GB (DVD-9); 9.4 GB (DVD-10)
	Block Size	Mode 1-2,048 and 2,352 bytes; mode 2, form 1-2,048; 2,328; 2,336; 2,340 and 2,352 bytes; mode 2, form 2-2,328; 2,336; 2,340 and 2,352 bytes; CD-DA-2,352 bytes; DVD-2,048 bytes
Writeable Disc	Disc Type	CD-R and CD-RW
Parameters	Write Methods	Disc at Once, Track at Once, Session at Once, Variable Packet, Fixed Packet
	Format and Modes Supported	CD-ROM; CD-ROM XA; CD digital audio, video CD; CD-Bridge
	Capacity	180 MB (8 cm); 540 MB (12 cm); 650 MB (12 cm); 700 MB (12 cm)
	Block Size	CD-DA-2,352 bytes; mode 0- 2,336 and 2,352 bytes; mode 1-2,048 and 2,352 bytes; mode 2-2,336 and 2,352; mode 2, form 1-2,048 and 2,352 bytes; mode 2, form 2-2,324 and 2,352 bytes
Access Times (typic	cal) Random DVD	< 140 ms (typical)
	Random CD	< 125 ms (typical)
	Full Stroke DVD	< 250 ms (seek)
	Full Stroke CD	< 210 ms
Data Transfer Rates	s CD-R write	7200 KB/s (48X) Max
	CD-RW write	4800 KB/s (32X) Max
	CD-ROM, CD-R, CD-R read	W 7200 KB/s (32X) Max
	DVD ROM read	21,632 KB/s (16X) Max
Data Transfer Mode	,,	Multi-word DMA mode 2; ATA UltraDMA mode a 1, mode 2; ATA UltraDMA Mode 3 (default)
Cache Buffer	2 MB (minimum)	
Start-up Time (singl	e) < 7 seconds typical	
Start-up Time (multi-session)	< 30 seconds typical	
Stop Time	< 4 seconds	



Technical Specific	ations - Optical Stora	ige		
	Power	Source	Four-pin, DC power receptacle	
		DC power requirement	5 VDC ± 5%—100 m ² 12 VDC ± 5%—200 m	
		DC current	5 VCD	< 1A (typical) < 1600 mA (maximum)
			12 VCD	< 600 mA (typical) < 1.4A (maximum)
			Total Drive Power (Standby mode)	< 2.5 watt
	Audio Output Level	0.7 Vrms		
	Configuration Jumper Block	Cable select (default), m	aster and slave modes	
	Data Interface Connector	40-pin, shrouded and key	yed, flat ribbon	
	Environmental (all conditions, non- condensing)	Temperature (operating)) 41° to 122° F (5° to 5	60° C)
		Relative Humidity (operating)	10% to 90%	
		Maximum Wet Bulb Temperature (operating)	86° F (30° C)	
	Certifications, Requirements		X3T9.2, CB Bulletin No. 22, EMKO-TSE 207/94,	
48X/32X/48X CD-RW	Orientation	Either horizontal or vertic	cal	
Drive	Disc loading mechanism	Half-height, tray load		
	Interface type	ATAPI IDE		
	Dimensions-external (W x H x D)	7.99 x 5.88 x 1.71 in (20.	.3 x 14.93 x 4.34 cm)	
	Weight	2.6 lb (1.2 kg)		
	Disc diameter	12 cm, 8 cm		
	Disc thickness	1.2 mm		
	Track pitch	1.6 µm		
	Disc center hole diameter	15 mm		
	Reference scanning velocity	1.2 m/s		
	Recording/playing time	e 80 minutes with CD-R m	edia	



specificat	tions - Optical Stora	ge	
	Read only disc parameters	Formats and modes supported	CD-ROM-Mode 1; CD-ROM XA-Mode 2 (forms 1 and 2); CD digital audio; CD Extra; CD-I-Mode 2 (forms 1 and 2) and CD-I- Ready; Photo CD (single and multi-session); video CD
		Capacity	185 MB (Mode 2, 8cm); 540 MB (Mode 1, 12 cm); 650 MB (Mode 2, 12 cm); 700 MB (Mode 2, 12 cm)
		Block size	Mode 1-2,048 and 2,352 bytes; mode 2, form 1-2,048; 2,328; 2,336; 2,340 and 2,352 bytes; mode 2, form 2-2,328; 2,336; 2,340 and 2,352 bytes; CD-DA-2,352 and 2,368 bytes
	Writeable disc	Disc type	CD-R and CD-RW
	parameters	Write methods	Disc at Once, Track at Once, Session at Once, Variable Packet, Fixed Packet
	Format and modes supported	CD-ROM (mode 1); CD-ROM XA (mode 2, forms 1 and 2); CD digital audio, CD-I (mode 2, forms 1 and 2); video CD	
		Capacity	185 MB (Mode 2, 8cm); 540 MB (Mode 1, 12 cm); 650 MB (Mode 2, 12 cm); 700 MB (Mode 2, 12 cm)
		Block size	Mode 1-2,048 bytes; mode 2, form 1-2,048 and 2,352 bytes; mode 2, form 2-2,352 bytes; CD-DA2,352 bytes
	Access times (typical)	Random	< 120 ms
		Full stroke	< 200 ms
	Data transfer rates	CD-RW write	4800 KB/s (up to 32X)
		CD-ROM, CD-R read	7200 KB/s (up to 48X)
		CD-RW read	7200 KB/s (up to 32X)
		CD-R write	7200 KB/s (up to 48X)
	Data transfer modes		B/s); ATA multi-word DMA mode 2 (16.7 MB/s); 16.7 MB/s) ;ATA UltraDMA mode 1 (24 MB/s) ; 33 MB/s) - default.
	Cache buffer	2 MB (minimum)	
	Start-up time (single)	< 7 seconds typical	
	Start-up time (multi-session)	< 30 seconds typical	
	Stop time	< 4 seconds	



Technical Specifications - Optical Storage				
	Power	Source DC power requirement	Four-pin, DC power receptacle 5 VDC 5%-100 mV ripple p-p 12 VDC 5%-200 mV ripple p-p	
		DC current	5 VCD	< 1A (typical)
		Do current	3 100	< 1600 mA (maximum)
			12 VCD	< 600 mA (typical)
			-	< 1.4A (maximum)
			Total Drive Power (Standby mode)	< 2.5 watt
	Audio output level	0.7 Vrms		
	Configuration jumper block	Master, slave and cable s	select modes	
	Data interface connector	50-pin IDE interface		
	Environmental	Temperature (operating)) 41° to 122° F (5° to 5	0° C)
	(all conditions, non- condensing)	Relative Humidity (operating)	10% to 90%	
		Maximum Wet Bulb Temperature (operating)	84° F (29° C))	
	Certifications, requirements	ACA AS/NZS 3548, ANS CE Mark, CFR 47 part 15 DHHS/FDA - 1040, EN60 950:2000, ICES-003 clas TUV or VDE EN60 950, U BSMI, Microsoft P2001, I	5, CNS 13438, CSA C2 0825, EN55022:1998, E 08 B, IEC 61000 4-2 - 4 UL 60950, C.I.S.P.R. P	2.2 No. 60950, N55024, EN60 -11, Nordic EN60 950, ublication 22 Class B,
48X Max CD-ROM Drive	Interface	ΑΤΑΡΙ		
	Data Transfer Rate	Variable (Audio CD) - 1,800 to 3,600 KB/s (24X) Max	Variable (CD-ROM, C KB/s (48X) Max	D-R)-2,400 to 7,200
	Access Time (ms)	Random: <125 ms	Full-stroke seek: <210) ms
	Data Buffer	2MB		
	Disk Formats Read	CD-ROM Mode 1, CD-RO Audio, CD-EXTRA, CD-I Text, CD-Bridge, Photo C and CD-RW Multi-Sessio	(Mode 2, Form 1 and 2 CD (Single and Multi Se	2) and CD-I Ready, CD-
	Disk Formats Written	None		
	Disk Capacity (CD)	180MB, 540MB, 650 MB	, and 700MB	
	Block Size		le 2-1, 2,048, 2,328, 2,336, 2,340, 2,353 bytes le 2-2, 2,328, 2,336, 2,340, 2,352 bytes	
	Diameter	12 cm; 8 cm		
	Thickness	1.2 mm		
	Track Pitch	1.6 µm		
	Audio Output Level	Line-out-0.7 V @ 47 Koh	im	



Technical Specifications - Optical Storage

Startup Time	<7 seconds (typical); < 30 seconds with multi-session		
Operating Conditions	Temperature 41° to 122° F (5° to 50° C)		
	Relative Humidity	10% to 90%	
Dimensions (H x W x D, maximum)	1.7 x 5.9 x 8.0 in (4.3 x 1	5.0 x 20.3 cm)	
Weight	2.6 lb (1200 g)		



Technical Specifications - Removable Storage

HP 16-in-1 Media Card Reader	USB Interface Advance protocol support	 USB 2.0 High-speed device Supports hardware ECC (Error Correction Code) function Supports hardware CRC (Cyclic Redundancy Check) function Supports MS 4-bit parallel transfer mode Supports MS-PRO 4-bit parallel transfer mode Supports SD 4-bit parallel transfer mode Supports SD 4-bit parallel transfer mode Supports high-speed 50-MHz SD 4-bit card (version 1.1) Support high-speed 52-MHz MMC 8-bit card MicroSD (T-Flash) Memory Stick Micro 	
	with card adapter Mechanical		
	Environmental	Operational Environmental Extremes	Test Parameters/Conditions – Power applied, unit operating on system $\pm 5\%$ nominal supply voltage. 10°C 10% R.H. = 24 hours 10°C 90% R.H. = 24 hours 20°C 90% R.H. = 24 hours 30°C 90% R.H. = 24 hours 40°C 90% R.H. = 24 hours 50°C 90% R.H. = 24 hours 50°C 10% R.H. = 24 hours
		Storage Environmental Extremes	Test Parameters/Conditions 60°C @ 80% R.H. for 96 hours -30°C @ 20% R.H. for 48 hours No power applied Delta °C < 1.0°C/min Delta % R.H. < 1.5% R.H./min



Technical Specifications - Environmental Data

Eco-Label	This product has received or is in the process of being certified to the following approvals and may
Certifications &	be labeled with one or more of these marks:
declarations	

- US Energy Star
- Blue Angel
- US Federal Energy Management Program (FEMP)
- Taiwan Green Mark
- China Energy Conservation Program
- IT ECO declaration
- Japan PC Green label*
- EPEAT (Silver)

*NOTE: This product conforms to the examination standards (2003 version) under JEITA's 'PC Green Label System.'

Ultra-Slim Desktop

System Configuration The Energy Consumption and Declared Noise Emissions data for the Ultra-Slim Desktop is based on a typically configured model:

Processor	3.2 GHz
Memory	512 MB
Hard drive	40 GB

Energ

Energy Consumption		115 VAC	230 VAC	100 VAC
	Normal Operation	72 W	66 W	73 W
	Sleep*	3.9 W	4.2 W	2.5 W
	Off	1.0 W	1.3 W	2.6 W
Heat Dissipation**		115 VAC	230 VAC	100 VAC
	Normal Operation	246 BTU/hr	226 BTU/hr	250 BTU/hr
	Sleep*	13 BTU/hr	14 BTU/hr	9 BTU/hr
	Off	3 BTU/hr	4 BTU/hr	9 BTU/hr

NOTES:

* Energy Star low energy mode

** Heat dissipation is calculated based on the measured watts, assuming the service level is attained for one hour.

This product is in compliance with US executive order 13221, WOL (wake on LAN) disabled.

Declared Noise Emissions		Sound Power (LWad, bels)	Sound Pressure (LpAm, decibels)
(in accordance with	Idle	3.6	25
ISO 7779 and ISO 9296)	Fixed Disk	3.9	29
	(random writes)		
	Optical Drive	4.7	36
	(sequential reads)		



Technical Specifications - Environmental Data

Longevity and Upgrading	parts are available through		extending its useful life by several years. Spare and for up to 5 years after the end of e product include:
	 Intel LGA775 proc 8 USB ports 1 multi-bay port 1 empty PCI slot (v 1 internal drive slo 3 memory slots 1 Serial Port (optice) 	w/ optional riser card) t	
Batteries	This product complies w	ith ISO standards:	
	 EU Directive 91/ 1. EU Directive 93/ 8 EU Directive 98/ 1 	6/ EEC	
	Batteries used in the pro	duct do not contain:	
	 Mercury greater th Cadmium greater th Lead greater than 	than 10ppm by weight	
	Battery size: CR2032 (co Battery type: Lithium	pin cell)	
Additional Information	 directive - 2002/98 This product is in a see http://www.epg This product is in a Drinking Water an This HP product is (WEEE) Directive Plastics parts weig ISO1043. This product contained and the second seco	5/EC. compliance with the IEEE <u>eat.net</u> . compliance with California d Toxic Enforcement Act of designed to comply with 2002/96/EC. ghing over 25 grams used uns 0% recycled materials	the Waste Electrical and Electronic Equipment in the product are marked per ISO 11469 and
	Internal	LDPE Foam	260 g
		LDPE Bag	2 g
Small Form Factor			
System Configuration	The Energy Consumption on a typically configured Processor Memory Hard drive		ssions data for the Small Form Factor is based



Technical Specifications - Environmental Data

Energy Consumption		115 1/00	220 \/AC	100 \/AC
Energy Consumption	Nermel Operation	115 VAC	230 VAC	100 VAC
	Normal Operation	88.5 W	84.5 W	89.5 W
	Sleep*	4.2 W	4.2 W	4.5 W
	Off	1.0 W	1.0 W	1.3 W
Heat Dissipation**		115 VAC	230 VAC	100 VAC
	Normal Operation	302 BTU/hr	299 BTU/hr	307 BTU/hr
	Sleep*	14 BTU/hr	14 BTU/hr	15 BTU/hr
	Off	3 BTU/hr	3 BTU/hr	14 BTU/hr
	NOTES: * Energy Star low energy ** Heat dissipation is cal attained for one hour. This product is in compli	culated based on the me		-
Declared Noise				,
Emissions			Power I, bels)	Sound Pressure (LpAm, decibels)
(in accordance with	Idle		.0	29
SO 7779 and ISO 9296)	Fixed Disk		.0	30
	(random writes)		.0	
	Optical Drive		.4	45
	(sequential reads	6)		
Longevity and Upgrading Batteries	This product is designed to be upgraded, possibly extending its useful life by several years. Spare parts are available throughout the warranty period and for up to 5 years after the end of production. Upgradeability features contained in the product include: Intel LGA775 processor socket 8 USB ports 2 multi-bay ports (optional) 4 empty PCI slots (2 standard, 2 low profile)) 1 internal drive slots 4 memory slots 1 Serial Port (optional) This product complies with ISO standards:			
	 EU Directive 91/ 157/ EEC EU Directive 93/ 86/ EEC EU Directive 98/ 101/ EEC Batteries used in the product do not contain: Mercury greater the 5ppm by weight Cadmium greater than 10ppm by weight 			
 Lead greater than 4000ppm by weight. 				

Battery size: CR2032 (coin cell) Battery type: Lithium



Technical Specifications - Environmental Data

- Additional Information This product is in compliance with the Restrictions of Hazardous Substances (RoHS) directive 2002/95/EC.
 - This product is in compliance with the IEEE 1680 (EPEAT) standard at the SILVER level, see http://www.epeat.net.
 - This product is in compliance with California Proposition 65 (State of California; Safe Drinking Water and Toxic Enforcement Act of 1986).
 - This HP product is designed to comply with the Waste Electrical and Electronic Equipment (WEEE) Directive – 2002/96/EC.
 - Plastics parts weighing over 25 grams used in the product are marked per ISO 11469 and ISO1043.
 - This product contains 0% recycled materials (by wt.)
 - This product is 74% recyclable when properly disposed of at end of life.

Packaging Materials

External	Corrugated Paper	1600 g
Internal	LDPE Foam	260 g
	LDPE Bag	2 g

Convertible Minitower

System Configuration The Energy Consumption and Declared Noise Emissions data for the Convertible Minitower is based on a typically configured model:

Processor	2.8 GHz
Memory	256 MB
Hard drive	80 GB

Energy Consumption

Heat Dissipation**

	115 VAC	230 VAC	100 VAC
Normal Operation 80 W		76 W	80 W
Sleep	3.6 W	4.1 W	3.5 W
Off	Off 1.4 W		1.4 W
	115 VAC	230 VAC	100 VAC
Normal Operation	274 BTU/hr	260 BTU/hr	274 BTU/hr
Sleep	12 BTU/hr	14 BTU/hr	12 BTU/hr
Off	5 BTU/hr	6 BTU/hr	5 BTU/hr

NOTES:

- * Energy Star low energy mode
- ** Heat dissipation is calculated based on the measured watts, assuming the service level is attained for one hour.

This product is in compliance with US executive order 13221, WOL (wake on LAN) disabled.

Declared Noise Emissions (in accordance with ISO 7779 and ISO 9296)		Sound Power (LWad, bels)	Deskside Sound Pressure (LpAm, decibels)
	Idle	4.2	25
	Fixed Disk (random writes)	4.4	27
	Optical Drive (sequential reads)	4.8	31



Technical Specifica	tions - Environmenta	l Data		
Longevity and Upgrading	This product is designed to be upgraded, possibly extending its useful life by several years. Spare parts are available throughout the warranty period and for up to 5 years after the end of production. Upgradeability features contained in the product include:			
Batteries	 Intel LGA775 proces 8 USB ports 4 multi-bay ports (operation of the second secon	otional) 2 standard, 2 low profile) 3 al)))	
	EU Directive 91/ 157/ EEC			
	EU Directive 93/ 86/ EEC			
	EU Directive 98/ 101/ EEC			
	Batteries used in the product do not contain:			
	Mercury greater the 5ppm by weight			
	Cadmium greater than 10ppm by weightLead greater than 4000ppm by weight.			
	Battery size: CR2032 (coi Battery type: Lithium	n cell)		
Additional Information	 This product is in compliance with the Restrictions of Hazardous Substances (RoHS) directive – 2002/95/EC. This product is in compliance with the IEEE 1680 (EPEAT) standard at the SILVER level, 			
	 see <u>http://www.epeat.net</u>. This product is in compliance with California Proposition 65 (State of California; Safe 			
	 Drinking Water and Toxic Enforcement Act of 1986). This HP product is designed to comply with the Waste Electrical and Electronic Equipment (WEEE) Directive – 2002/96/EC. 			
	 Plastics parts weighing over 25 grams used in the product are marked per ISO 11469 and ISO1043. 			
	 This product contains 0% recycled materials (by wt.) This product is 00% recycleble when properly disposed of at and of life 			
	 This product is 90% recyclable when properly disposed of at end of life. Packaging Materials 			
	External	Corrugated Paper	1612 g	
	Internal	LDPE Foam	296 g	
Ultra-Slim Desktop	, Small Form Factor,	Convertible Minit	ower	
RoHS Compliance		•	all applicable environmental laws and tion of Hazardous Substances (RoHS) Directive.	

regulations, including the European Union Restriction of Hazardous Substances (RoHS) Directive. HP's goal is to exceed compliance obligations by meeting the requirements of the RoHS Directive on a worldwide basis. From July 1, 2006, RoHS substances will be virtually eliminated (virtually = to levels below legal limits) for all HP electronic products subject to the RoHS Directive, except where it is widely recognized that there is no technically feasible alternative (as indicated by an exemption under the EU RoHS Directive).

Prior to this date, customers interested in purchasing RoHS compliant product should contact their local HP sales or distribution office to determine specific configuration status.



Technical Specifications - Environmental Data

 Material Usage
 This product does not contain any of the following substances in excess of regulatory limits (refer to the HP General Specification for the Environment at http://www.hp.com/hpinfo/globalcitizenship/environment/supplychain/gen_specifications.html):

 • Asbestos
 • Certain Azo Colorants

- Certain Brominated Flame Retardants may not be used as flame retardants in plastics
- Cadmium
- Chlorinated Hydrocarbons
- Chlorinated Paraffins
- Formaldehyde
- Halogenated Diphenyl Methanes
- Lead carbonates and sulfates
- Lead and Lead compounds
- Mercuric Oxide Batteries
- Nickel finishes must not be used on the external surface designed to be frequently handled or carried by the user.
- Ozone Depleting Substances
- Polybrominated Biphenyls (PBBs)
- Polybrominated Biphenyl Ethers (PBBEs)
- Polybrominated Biphenyl Oxides (PBBOs)
- Polychlorinated Biphenyl (PCB)
- Polychlorinated Terphenyls (PCT)
- Polyvinyl Chloride (PVC) except for wires and cables, and certain retail packaging has been voluntarily removed from most applications.
- Radioactive Substances
- Tributyl Tin (TBT), Triphenyl Tin (TPT), Tributyl Tin Oxide (TBTO)

Packaging

HP follows these guidelines to decrease the environmental impact of product packaging:

- Eliminate the use of heavy metals such as lead, chromium, mercury and cadmium in packaging materials.
- Eliminate the use of ozone-depleting substances (ODS) in packaging materials.
- Design packaging materials for ease of disassembly.
- Maximize the use of post-consumer recycled content materials in packaging materials.
- Use readily recyclable packaging materials such as paper and corrugated materials.
- Reduce size and weight of packages to improve transportation fuel efficiency.
- Plastic packaging materials are marked according to ISO 11469 and DIN 6120 standards.

End-of-life Management and Recycling Hewlett-Packard offers end-of-life HP product return and recycling programs in many geographic areas. To recycle your product, please go to: <u>http://www.hp.com/recycle</u> or contact your nearest HP sales office. Products returned to HP will be recycled, recovered or disposed of in a responsible manner.

 Hewlett-Packard
 For more information about HP's commitment to the environment:

 Corporate
 [link to new HP white paper now in progress]

 Environmental
 Global Citizenship Report

 Information
 http://www.hp.com/hpinfo/globalcitizenship/gcreport/index.html

 Eco-label certifications
 http://www.hp.com/hpinfo/globalcitizenship/environment/productdesign/ecolabels.html

 ISO 14001 certificates:
 http://www.hp.com/hpinfo/globalcitizenship/environment/operations/envmanagement.html



Technical Specifications - Environmental Data

© Copyright 2007 Hewlett-Packard Development Company, L.P. The information contained herein is subject to change without notice.

Intel and Pentium are U.S. registered trademarks of Intel Corporation. Microsoft and Windows are U.S. registered trademarks of Microsoft Corporation. The only warranties for HP products and services are set forth in the express warranty statements accompanying such products and services. Nothing herein should be construed as constituting an additional warranty. HP shall not be liable for technical or editorial errors or omissions contained herein.

